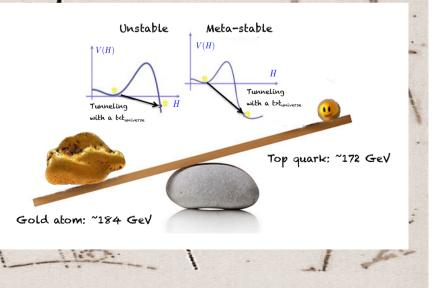


The top quark is *beautiful*, pretty/charming and still very strange

(the ups and downs of the top mass)

Juan A. Fuster Verdú – IFIC, València DESY Colloquium Hamburg, July 9th 2019



Thanks and acknowledgements



Special thanks to Katerina Lipka as DESY host

and for the support of

Sven-Olaf Moch (Hamburg), Peter Uwer (Berlin), Norbert Wermes (Bonn)

DESY/Hamburg 1984-1987



Endearing times and moments

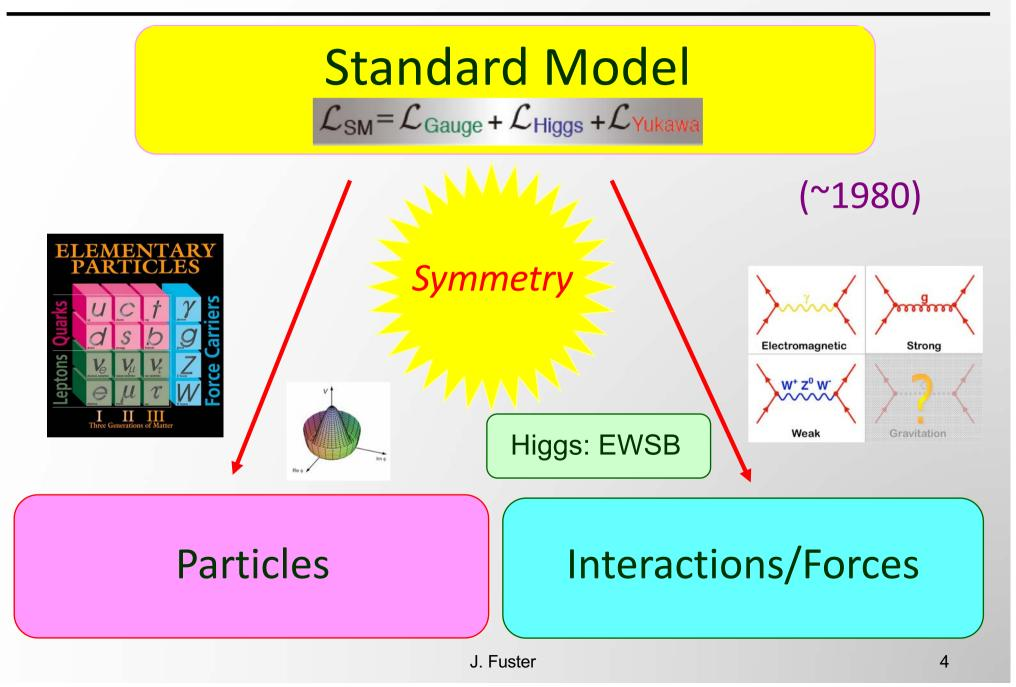
Warning



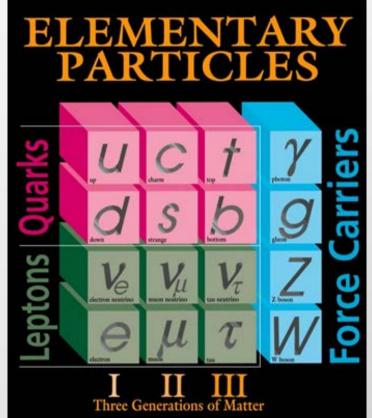
"Never underestimate the pleasure people get when they

listen to something they already know", (E. Fermi).

The Standard Model

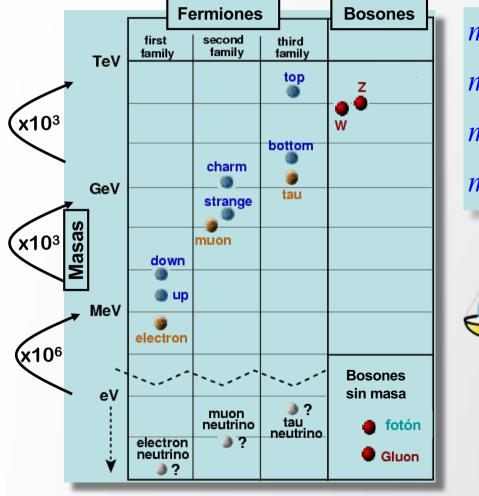


- First and last column are necessary but what about the others !
- Averroes (Córdoba XII a.C.) says:
 "Nothing in nature is superfluous"
- We want to understand the reasons behind this structure, Why ?
 Why the families are duplicated but with different mas ?






Large spectrum of masses



$m_{\gamma} = 0$ <i>i.e.</i>	<6•10) ⁻²⁶	GeV					
$m_{W^{\pm}} = 80.425$	±	0.038	GeV					
$m_{Z^0} = 91.1876$	±	0.0021	GeV					
$m_g = 0$								
	Gold	atom: ~184 GeV		Top quark: ~172 GeV				
Averroes: why ?								

- Masses cover at least ~12 orders of magnitude
- What does it mean ?
- Similar differences in scale imply very complex objects but we call all them "elementary"
- Averroes: are they really elementary ?

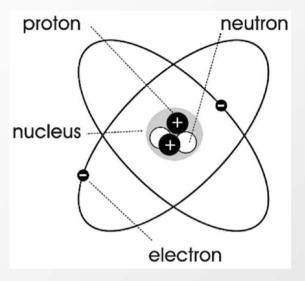
• Earth = 12,74 x 10⁺⁶ m



Vegetal cells ~1 x 10^{-[4,5]} m



- Is it by chance or is it a necessity ? In other words can we change them without any consequence in the Universe ?
- There are cases in which such changes imply dramatic consequences
- Let's modify "slightly" the mases of the 1st family u d e



- For instance a neutrón udd could be lighter tan a proton uud. But then Hydrogen would not be stable.
- M_{electron}≠ 0. If the mas of the electron would be zero the nucleus could NOT capture electrons. No atoms.
- Averroes: why?

The different faces of the mass

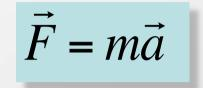


• **1687 Newton**: inertial mass, resistance to movement, laws of gravitation









The different faces of the mass



• 1687 Newton: inertial mass, resistance to movement, laws of gravitation



• **1905 Einstein**: equivalence between mas-energy, proton mass is condensed energy of quarks-gluons



$$E = mc^2$$

The different faces of the mass



• 1687 Newton: inertial mass, resistance to movement, laws of gravitation

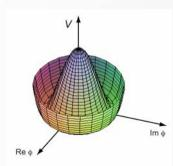


• **1905 Einstein**: equivalence between mas-energy, proton mass is condensed energy of quarks-gluons



$$E = mc^2$$

• **1964 Brout-Englert-Higgs**: connects mass and the vacuum. The vacuum is not the "absence of things" but the "level of minimum energy"



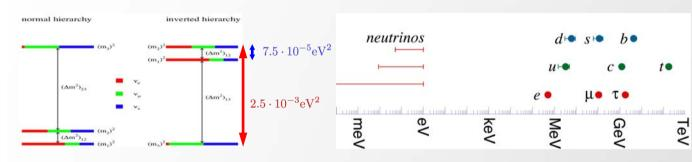
$$|\phi| = a = (\frac{-\mu^2}{2\lambda})^{1/2}$$

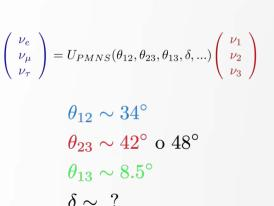
 $\phi(x) = a + \frac{\phi_1(x) + i\phi_2(x)}{\sqrt{2}}$

The Standard Model boundaries: massive v



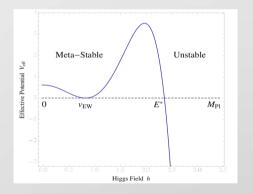
The Standard Model boundaries: Connection: top-quark mass, Higgs mass and α_s

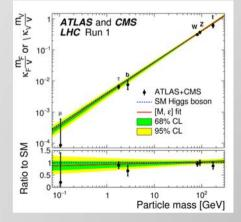




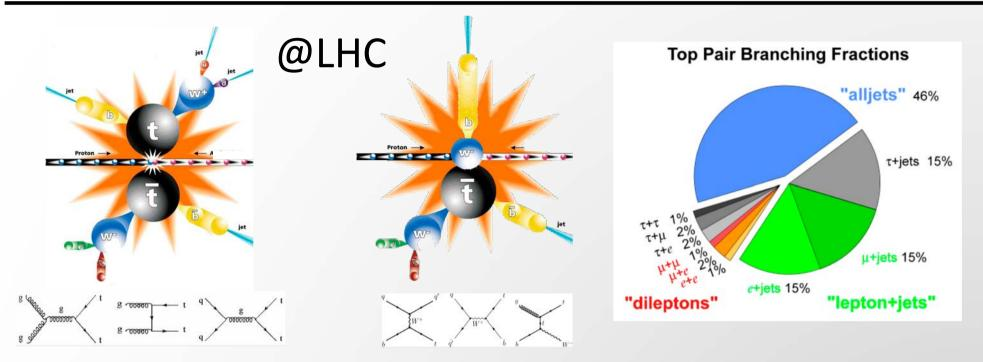
The borders of the mass spectrum region represent a golden place to test the validity of Standard Model therefore to look for its consistency and/or new physics.

Averroes: Neutrinos and top-quark





The top quark is beautiful and charming



- The heaviest known elementary particle
- Yukawa coupling to Higgs boson $y_t = O(1)$: privilege position to test EWSB
- Special role in many BSM: a window to new physics that couples preferentially to top quarks
- Decays before hadronizing: the only "naked" quark

$$\tau_{\rm had} \approx h/\Lambda_{\rm QCD} = 2 \cdot 10^{-24} \text{s}$$

$$\tau_{\rm top} \approx h/\Gamma_{\rm top} = 1/(G_F m_t^3 |V_{tb}|^2 / 8\pi \sqrt{2}) = 5 \cdot 10^{-25} \text{s}$$

$$\tau_{\rm bottom} \approx 10^{-12} \text{s}$$

The top quark is *beautiful and charming*: rich physics programme

g leeeeee

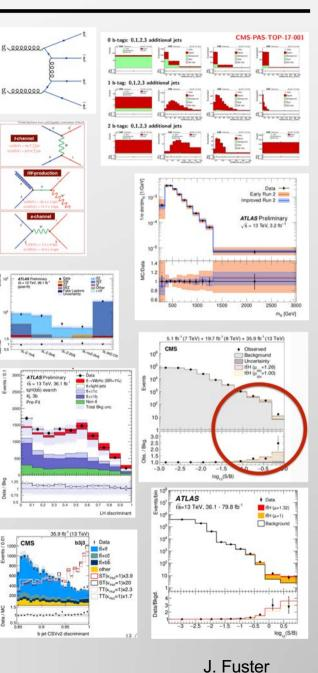
ففقفق

ATLAS Preliminary

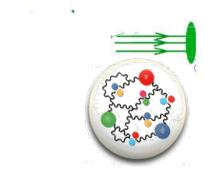
 $R_{in} = \sigma_{in} / \sigma_{in}$

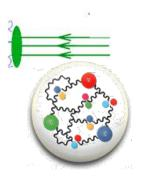
- Top properties:
 - Cross/differential sections (tt+0jets,+1jets,+2jets,+3jets)
 - Spin correlations
 - Charge asymmetries
 - Top Yukawa
 - Colour flow
- Single top production
- New Physics
 - Anomalous couplings
 - Flavour Changing neutral Currents (tqZ,tqH)
 - ttγ
- Top mass
 - "Direct" measurements
 - "Alternative" measurements





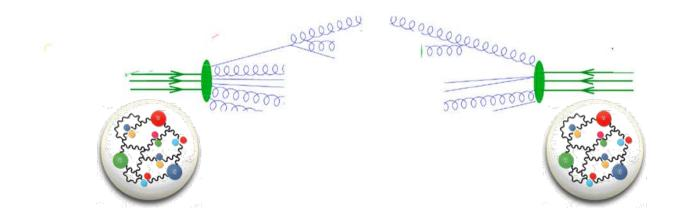
• Parton Distribution Functions (PDFs)



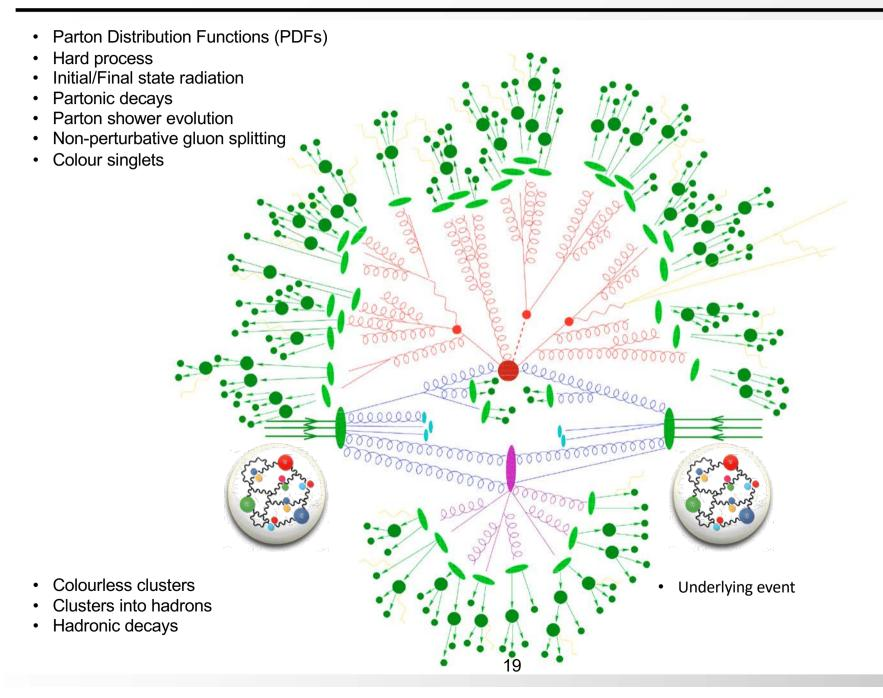


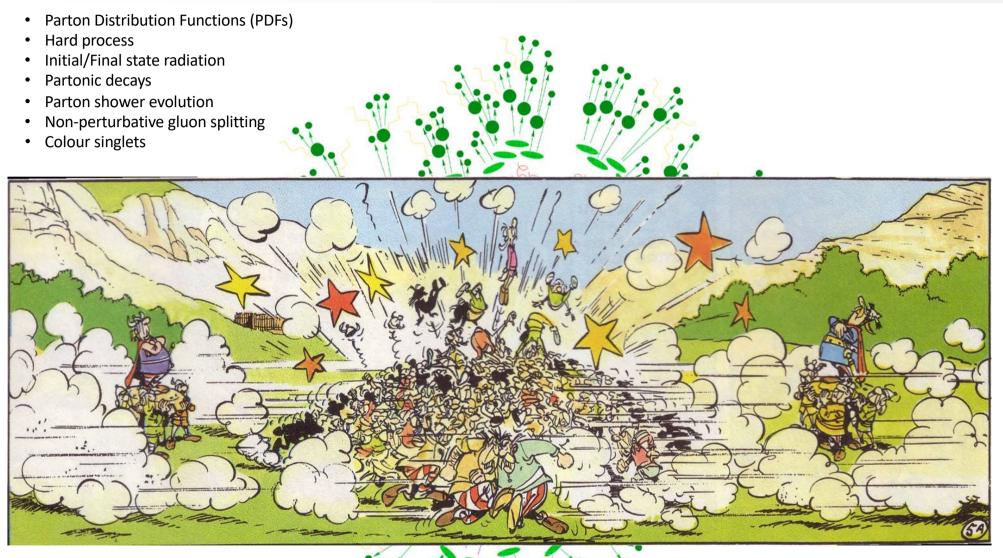


- Parton Distribution Functions (PDFs)
- Hard process
- Initial/Final state radiation



- Parton Distribution Functions (PDFs) ٠ Hard process ٠ Initial/Final state radiation ٠ Partonic decays ٠ Parton shower evolution ٠ Non-perturbative gluon splitting ٠ • Colour singlets receeeeeeee 000000 5000000
- Colourless clusters
- Clusters into hadrons
- Hadronic decays





- Colourless clusters
- Clusters into hadrons
- Hadronic decays

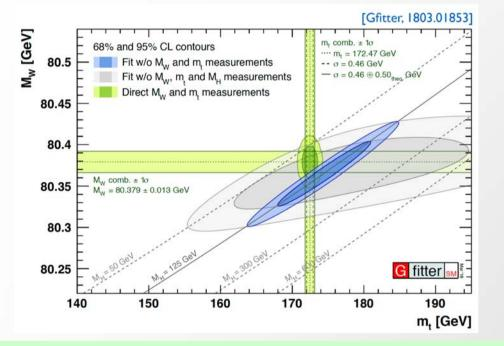
Underlying event

The top quark is still strange: the consistency of the Standard Model

EW consistency between: M_W H_H H_H

Roman Kogler Madrid 2019,

arXiv: 1509.00672;1708.06355;1803.01853



 δM_w (indirect) = 7 MeV

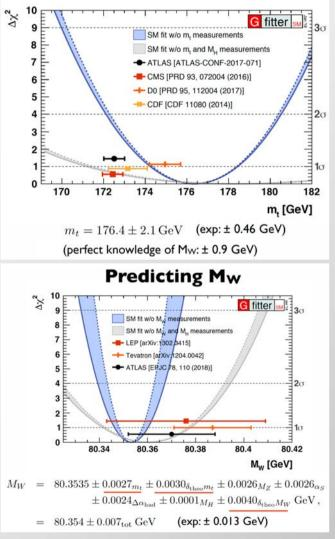
$$M_W = M_W^{LO} + \Delta r_{top} + \Delta r_H$$

Large contributions to δM_{W} from top and unknown higher-order EW corrections.

 δM_w (direct) = 13 MeV

Gfitter group

http://project-gfitter.web.cern.ch/project-gfitter/Standard_Model/



Predicting m_t

The top quark is still strange: the consistency of the Standard Model

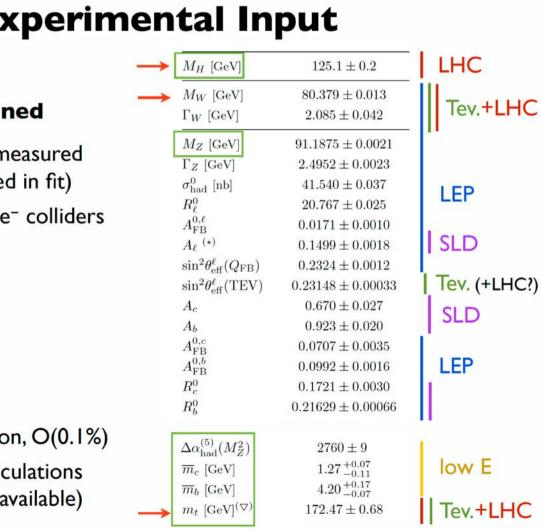
EW consistency between: M_W H_H H_H

Roman Kogler Madrid 2019,

Gfitter group

http://project-gfitter.web.cern.ch/project-gfitter/Standard Model/

arXiv: 1509.00672;1708.06355;1803.01853



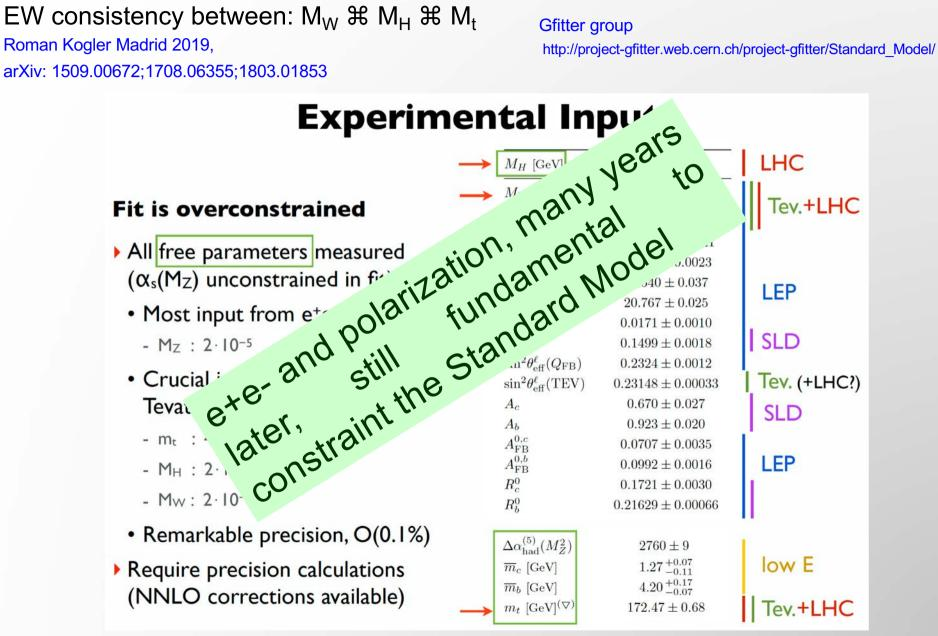
Experimental Input

Fit is overconstrained

- All free parameters measured $(\alpha_s(M_Z) \text{ unconstrained in fit})$
 - Most input from e⁺e⁻ colliders
 - M7 : 2.10-5
 - Crucial input from Tevatron and LHC:
 - mt : 4.10-3
 - MH : 2.10-3
 - Mw: 2.10-4
 - Remarkable precision, O(0.1%)
- Require precision calculations (NNLO corrections available)

J. Fuster

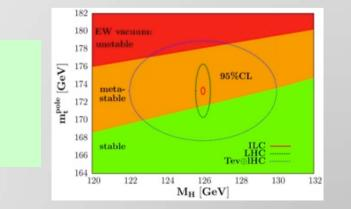
The top quark is still *strange*: the consistency of the Standard Model



The top quark is still strange: the vacuum stability

Vacuum Stability ($\lambda(\Lambda) \ge 0$) Degrassi et al, JHEP 1208 (2012) 098 $\lambda(\Lambda)$ the \overline{MS} quartic Higgs Coupling Butazzo et al, 1307.3536 (2013) Instability 180 Metastability 0.10 Our V(H)Another 178 $M_{h} = 125 \text{ GeV}$ $\mathbf{V}(H)$ 0.08 3σ bands in vacuum $M_t = 173.1 \pm 0.7 \text{ GeV}$ vaccum 176 coupling $\lambda(\mu)$ 0.06 $\alpha_s(M_Z) = 0.1184 \pm 0.0007$ 0.04 174 s quartic o Meta-stability 0.02 172 5 \overrightarrow{H} Higgs $M_t = 171.0 \text{ GeV}$ 0.00 $(M_{\tau}) = 0.1205$ Tunneling 170 -0.02with a T>T Universe $\alpha_s(M_Z) = 0.1163$ HStability Tunneling $M_{t} = 175.3 \text{ GeV}$ 168 🛌 120 -0.04with a T<T Universe 122 124 126 128 130 132 $10^8 \ 10^{10} \ 10^{12} \ 10^{14} \ 10^{16} \ 10^{18} \ 10^{20}$ $10^2 \quad 10^4$ 10^{6} Higgs pole mass M_h in GeV RGE scale μ in GeV

Alekhin et al, Phys.Lett. B716 (2012) 214

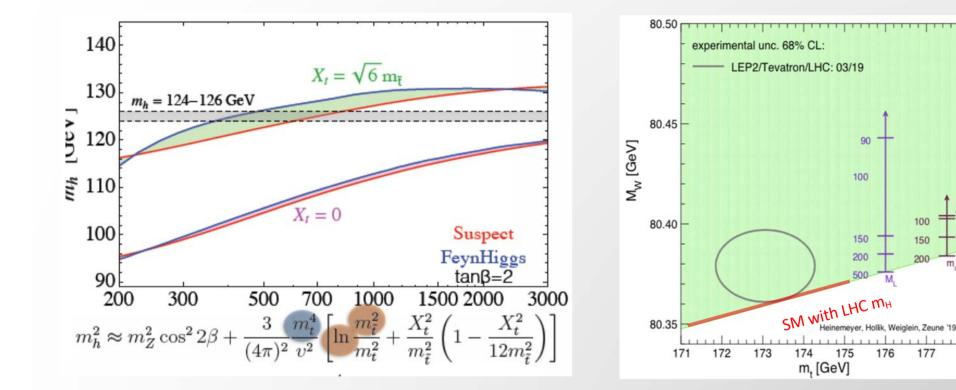


Need to measure m_t with very high accuracy:

 Δm_t < 100-150 MeV

(The existence of New Physics would change the scenario)

New Physics, general arguments:



Roberto Franceschini (IFIC seminar, Valencia)

Sizeable effects

Large mass

J. Fuster

[www.ifca.unican.es/users/heinemey/uni/plots]

178

$$\mathcal{L}_{\text{Q}CD} = -\frac{1}{4} (\partial^{\mu}G_{a}^{\nu} - \partial^{\nu}G_{a}^{\mu})(\partial_{\mu}G_{\nu}^{a} - \partial_{\nu}G_{\mu}^{a}) + \sum_{f} \bar{q}_{f}^{\alpha} (i\gamma^{\mu}\partial_{\mu} - \mathbf{m_{f}}) q_{f}^{\alpha}$$

$$\mathbf{g}_{s}G_{a}^{\mu}\sum_{f} \bar{q}_{f}^{\alpha}\gamma_{\mu} \left(\frac{\lambda^{a}}{2}\right)_{\alpha\beta} q_{f}^{\beta} - \mathbf{g}_{s}^{\beta} f^{abc} (\partial^{\mu}G_{a}^{\nu} - \partial^{\nu}G_{a}^{\mu})G_{\mu}^{b}G_{\nu}^{c} - \mathbf{g}_{s}^{2} f^{abc} f_{ade}G_{b}^{\mu}G_{c}^{\nu}G_{\mu}^{d}G_{\nu}^{e}$$

 $\alpha_s = g_s^2/4\pi$ and quark masses are not predicted by the SM

Fundamental parameter of the SM interesting "per se"
 Important for precise tests of the Standard Model, Yukawa coupling ~ 1
 Test of New Physics scenarios i.e. GUT scenarios, vacuum stability

$$\mathbf{y_t} = \frac{\sqrt{2}}{\mathbf{v}} \mathbf{m_t} = \mathbf{2^{3/4} G_F^{1/2} m_t} = \mathbf{1}$$
 (0.995)

- Free quarks are not observed in nature as they are confined into colourless hadrons, so there is no pole in the S-matrix
 - ✓ quark-masses, in particular the top-quark mass, are not "observables" and they are parameters of the underlying theory
 - → fit $O^{exp}(x)$ with $O^{th}(m_t, \alpha_s; x)$ and extract m_t ←
 - ✓ precise value depends on the definition of the renormalization scheme selected (pole mass, MS, MSR, etc..)
 - ✓ to fix the renormalization scheme at least a NLO calculation is required
 - ✓ In a way, "quark masses" are kind of "effective coupling constants"

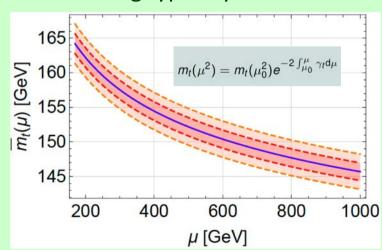
Corollary: the mass of quarks cannot be measured as the π^0 mass

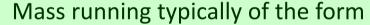
The ups and downs of the top-quark mass: mass definitions

Most common definitions:

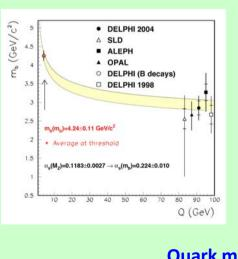
 $m_t(\mu)$: the SM m_t renormalised in the MS / MS scheme,

- Well defined order-by-order in pQCD
- It is function of an energy scale parameter
 (but a scale-independent number can be associated to it: m_t(m_t))
- Good description of physics far from top-quark production thresholds

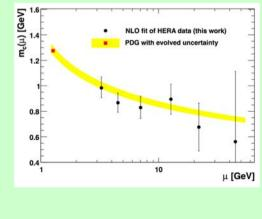




•







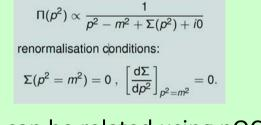
Quark masses run !!

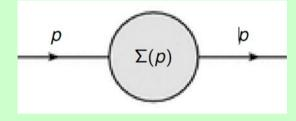
RunDec: Chetyrkin, Kuehn & Steinhauser, arXiv:hep-ph/0004189

Most common definitions:

m _t (μ):	the SM m_t renormalised in the MS / MS scheme,
${f m_t}^{pole}$:	the mass renormalised in the pole-mass scheme,

- Defined as the pole of the top-quark propagator
- Intrinsic uncertainty in definition (200 MeV renormalon problem)
- Good description of physics near top-quark production thresholds.
- If the top-quark mass would be a stable particle, m_t^{pole} would be its physical mass





- $m_t(\mu)$ and m_t^{pole} can be related using pQCD

Pole mass
vs
running mass
$$m_t = \overline{m}(\mu) \left(1 + \frac{\alpha_s(\mu)}{\pi} \left[\frac{4}{3} + \ln \left(\frac{\mu^2}{\overline{m}(\mu)^2} \right) \right] + O(\alpha_s^2) \right)$$

P. Marquard et al, Quark Mass Relations to Four-Loop Order in Perturbative QCD, Phys. Rev. Lett. 114 (2015) 142002

Most common definitions:

 $m_t(\mu)$: the SM m_t renormalised in the MS / MS scheme,

m_t^{pole}: the mass renormalised in the pole-mass scheme,

m_t^{MSR}(**R**): short-distance mass that smoothly interpolates all R scales

• Renormalon free

• Precision in relation to any other short-distance mass: $\lesssim 20$ MeV @ O(α_S^4)

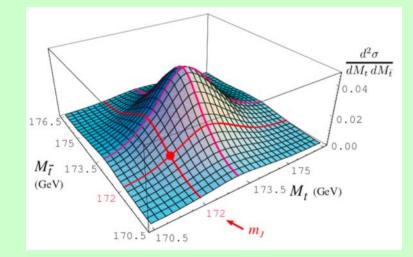


A. Hoang et al., The MSR and the O(Λ_{QCD}) renormalon sum rule, **JHEP 1804 (2018) 003**

Most common definitions:

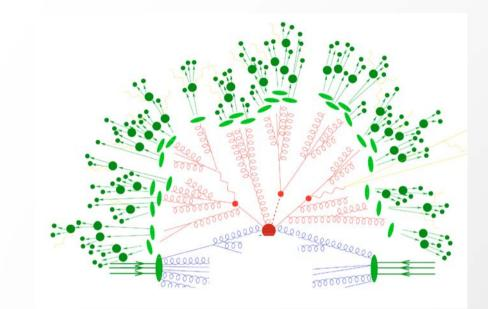
m _t (μ):	the SM m _t renormalized in the MS / MS scheme,
${f m_t}^{pole}$:	the mass renormalized in the pole-mass scheme,
m _t ^{MSR} (R):	short-distance mass that smoothly interpolates all R scales
m _t ^{MC} :	top mass value as implemented in the Monte Carlo generators

- As an effective parameter used in hard process+parton shower+hadronization
- Not related with any top mass definition of the SM Lagrangian (EW fits, etc..)



Example from Phys. Rev. D77 (2008) 074010 pQCD calculation generated with $m_j = 172 \text{ GeV}$ extracted value after shower/hadronization $M_t = 173.5 \text{ GeV}$

The ups and downs of the top-quark mass: Monte Carlo event generators



Monte Carlo event generators are used to describe these processes:

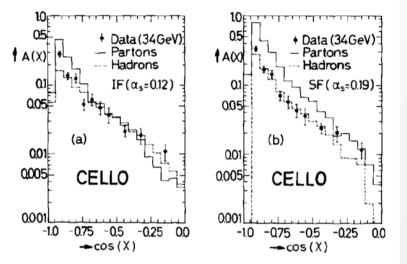
- Matrix elements (LO/NLO)
- Parton shower (LL)
- Hadronization model

- Experimental observables fully simulated
- QCD-inspired: partly first principles QCD and partly modelled (getting very sophisticated though)
- Modelling parameters are tuned to data getting better accuracy than intrinsic theory
- Top quark in parton shower is treated like a real particle $(m_t^{MC} \approx m_t^{pole} + ?)$
- Top quark in matrix elements: $m_t^{MC} = m_t^{pole}$

BUT:

- parton showers sum (real & virtual !) perturbative corrections only above the shower cut and not pickup any corrections from below.
- what is the meaning of MC parameters ? (calibration & theory)

The ups and downs of the top-quark mass: Monte Carlo event generators



Already an old story 1984

method	SF	IFO	IF	IF1	SF/IF
asymmetry	0.19	0.12	0.12	0.15	1.58
cluster thrust	0.18	0.13	0.12	0.13	1.50

Fig. 1. (a) Corrected asymmetry data compared with the asymmetry of the partons and the generated final state hadrons in the independent fragmentation model (IF). (b) As (a), but now for the string model.

On the model dependence of the determination of the strong coupling constant in second order QCD from e+e --annihilation into hadrons CELLO Collab., H-J Behrend et al. **Phys. Lett. 138B (1984) 311-316**

The value of α_s was shown to have 50% uncertainty due "MC model dependence". At this time this was Independent Fragmentation vs String fragmentation.

A huge progress since then in theory and experiment but still modelling in MC is harming !!!

J. Fuster

The ups and downs of the top-quark mass: Mass definition

175

E 170

165

160

155

m

m,

- Studies to calibrate/relate mt^{MC}:
- J. Kieseler et al., Phys, Lett, 116 (2016) 162001

$$\Delta_m = m_t - m_t^{\mathrm{MC}}$$
 ~ 2 GeV

This study uses tt cross-sections

• M. Butenschoen et al., Phys.Rev.Lett. 117 (2016) no.23, 232001.

 $m_t^{\text{MC}} = m_t^{\text{MSR}} (1 \text{ GeV}) + (0.18 \pm 0.22) \text{ GeV}$ $m_t^{\text{MC}} = m_t^{\text{pole}} + (0.57 \pm 0.28) \text{ GeV}$

This study uses 2-jettines distribution in e+e- interactions. Expanding the result to pp interactions and different observables remains to be proven

- Other estimates in literature $\Delta_m \sim O(0.5-1.0)$ GeV
- A lot of discussion/controversy on how to interpret these results/differences:
 - S. Moch et al., arXiv:1405.4781,
 - A. H. Hoang and I. W. Stewart, 500 Nouvo Cimento B123 (2008) 1092–1100,
 - A. Buckley et al., arXiv:1101.2599,
 - A. H. Hoang, arXiv:1412.3649,
 - A. Hoang et al., JHEP 1810 (2018) 200,
 - A. Hoang et al, JHEP 1804 (2018) 003,
 - M. Dasgupta et al., JHEP 09 (2013) 029,
 - A. J. Larkoski et al., JHEP 05 (2014) 146,
 - P. Nason, arXiv:1712.02796, arXiv:1901.04737,
 - G. Corcella, arXiv:1903.06574,
 - S. Ferrairo et al., arXiv:1906.09166,
 - S. Ferrairo et al., JHEP 1901 (2019) 203

+ NNLO

+ NLO

+LO

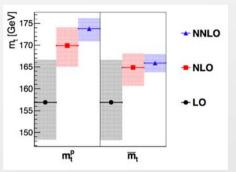
The ups and downs of the top-quark mass: Mass definition

- Studies to calibrate/relate m_t^{MC}:
- J. Kieseler et al., Phys, Lett, 116 (2016) 162001

 $\Delta_m = m_t - m_t^{\mathrm{MC}}$ ~ 2 GeV

This study uses tt cross-sections

• M. Butenschoen et al., Phys.Rev.Lett. 117 (2016) no.23, 232001.



 $m_t^{\text{MC}} = m_t^{\text{MSR}} (1 \text{ GeV}) + (0.18 \pm 0.22) \text{ GeV}$ $m_t^{\text{MC}} = m_t^{\text{pole}} + (0.57 \pm 0.28) \text{ GeV}$

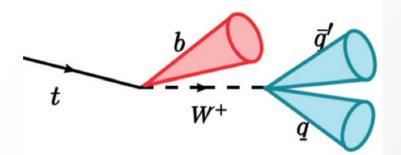
This study uses 2-jettines distribution in e+e- interactions. Expanding the result to pp interactions and different observables remains to be proven

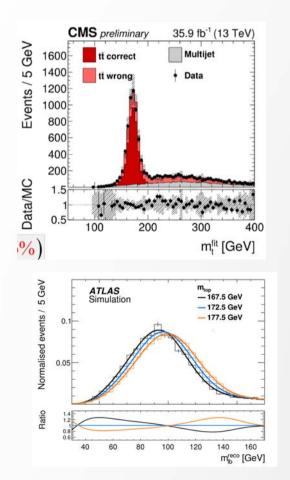
O(0.5-1.0) GeV represent 0.3%-0.6% relative effect to the top mass

Very small but significant given present accuracy

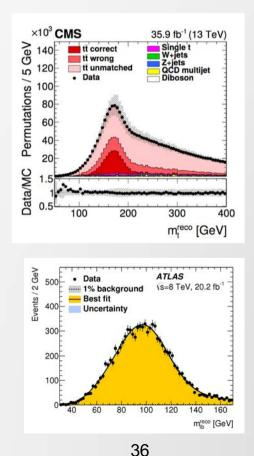
The prize of being so precise !!!!

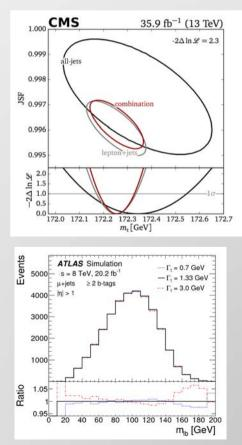
- Α. DUCKIEY EL αΙ., αΙ ΛΙΥ.ΤΤΟΤ.2333,
- A. H. Hoang, arXiv:1412.3649,
- A. Hoang et al., JHEP 1810 (2018) 200,
- A. Hoang et al, JHEP 1804 (2018) 003,
- M. Dasgupta et al., JHEP 09 (2013) 029,
- A. J. Larkoski et al., JHEP 05 (2014) 146,
- P. Nason, arXiv:1712.02796, arXiv:1901.04737,
- G. Corcella, arXiv:1903.06574,
- S. Ferrairo et al., arXiv:1906.09166,
- S. Ferrairo et al., JHEP 1901 (2019) 203



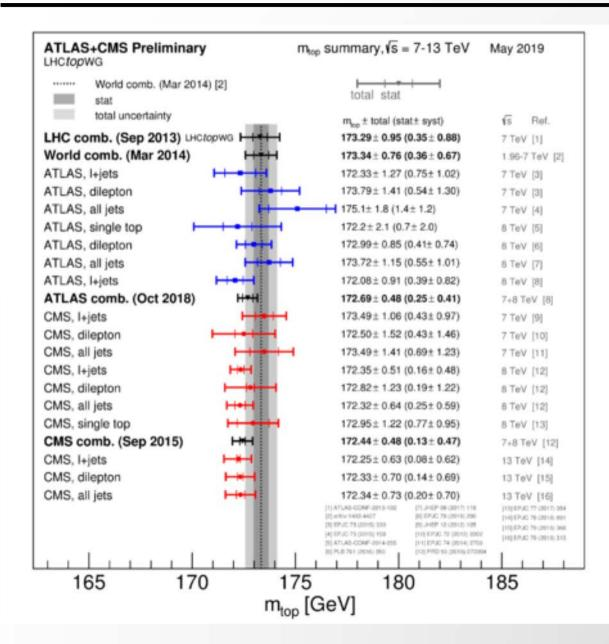


- "Direct" mass measurements
 - Reconstruction of top-decay products
 - High top mass sensitivity
 - Template, matrix-element and ideogram methods
- Determine m_t^{MC}



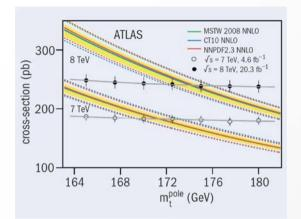


J. Fuster



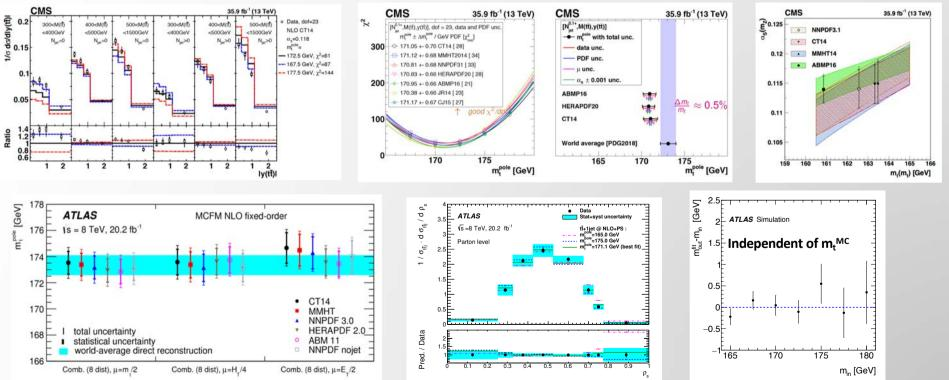
LHC Summary

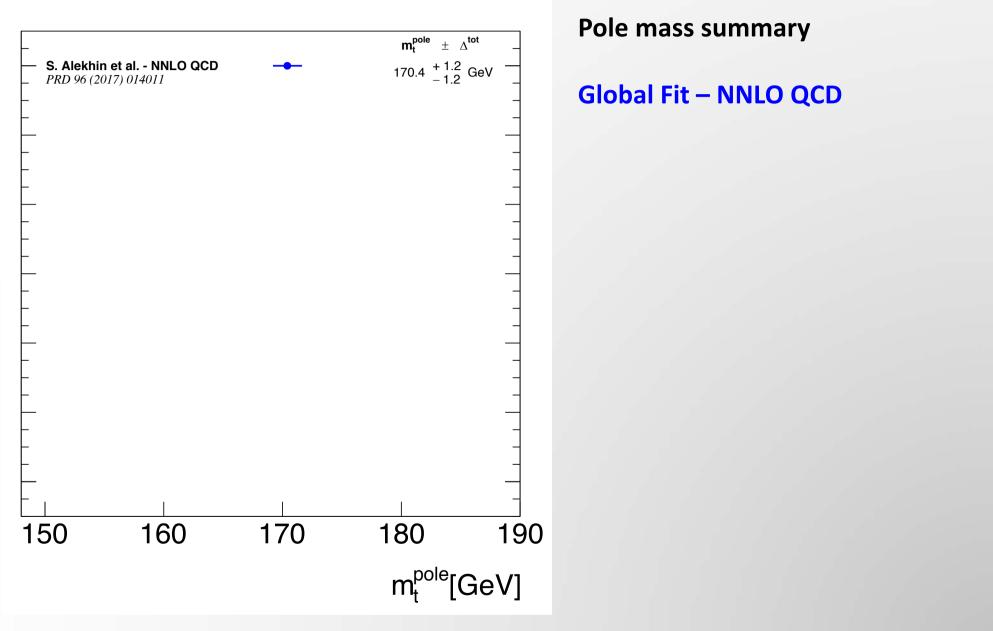
"Direct" measurements

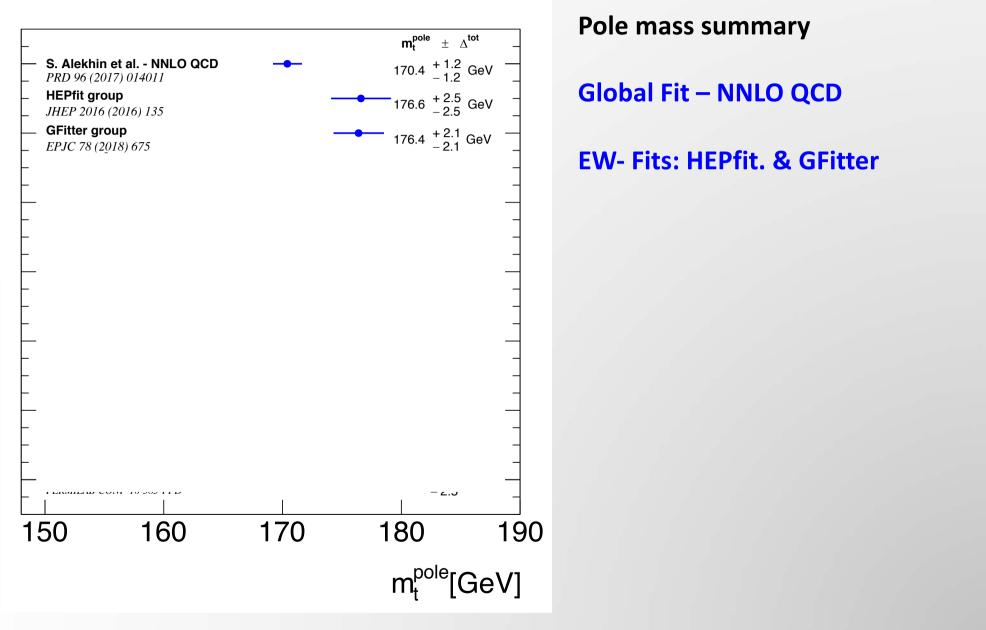


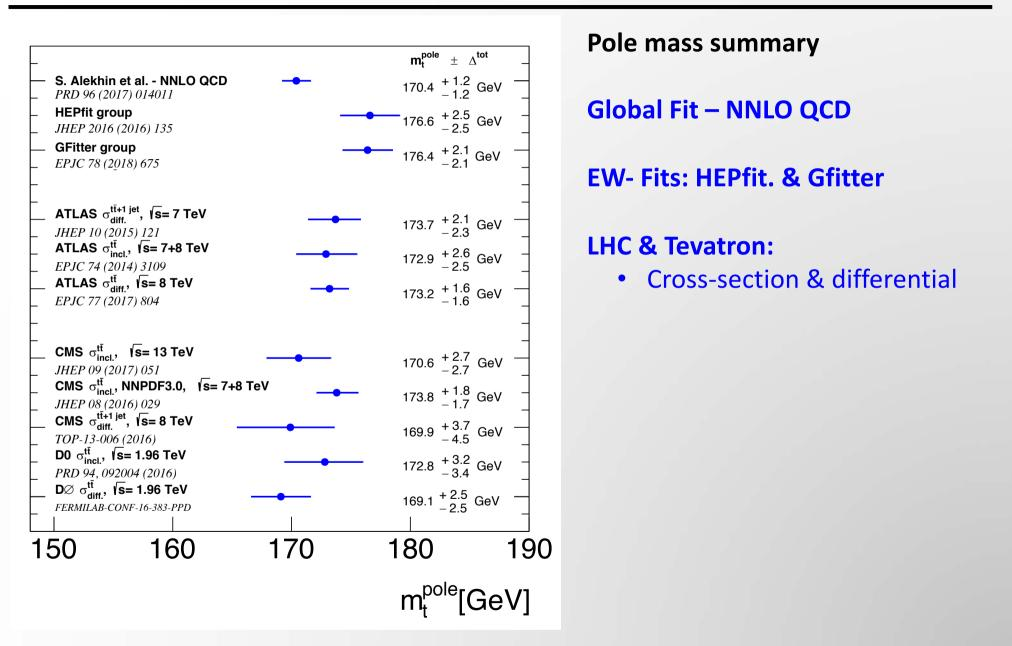
"Alternative" mass measurements

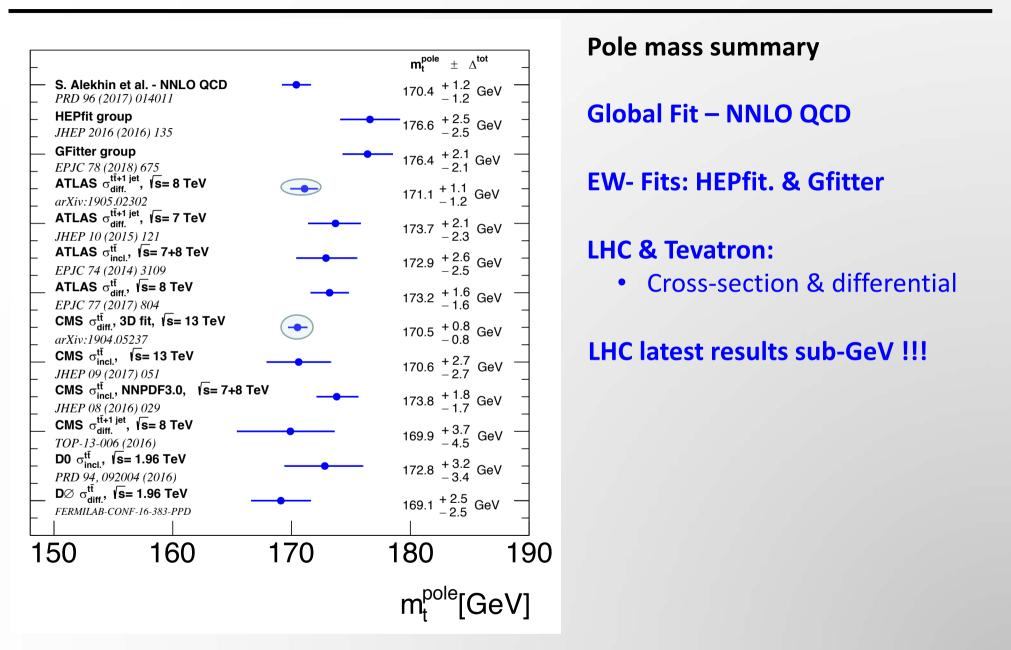
- Use total or differential cross-sections
- Compare corrected data to pQCD prediction (NLO/NNLO)
- Determine m_t^{pole} and $m_t(\mu)$
- Usually less sensitivity than "direct" measurements
- But.., entering to the sub-GeV accuracy



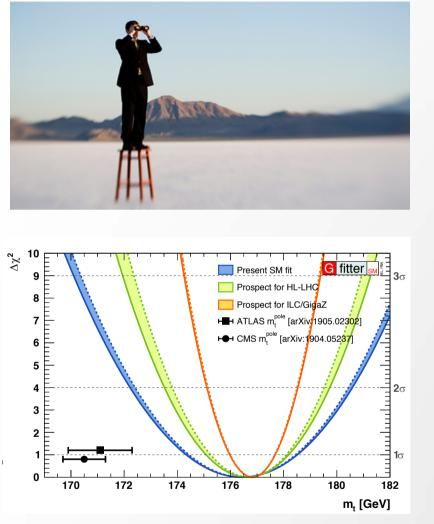


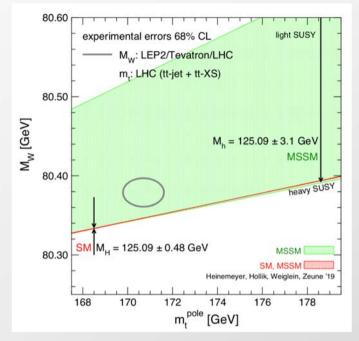






The ups and downs of the top-quark mass: Look into the new results



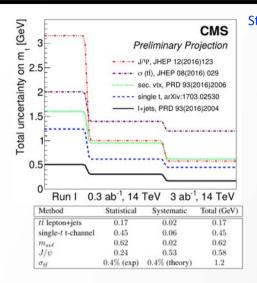


Courtesy of Sven Heinnemeyer (Using latest ATLAS+CMS results) (naïve combination)

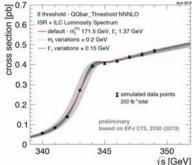
Courtesy of Roman Kogler - Gfitter (Using latest ATLAS+CMS results) (including HL-LHC and ILC projections)

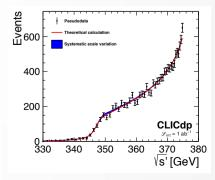
Nothing to claim but getting interesting

The ups and downs of the top-quark mass: looking into the future



The threshold:

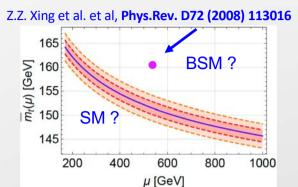




Standard Model Physics at the HL-LHC and HE-LHC, arXiv:1902.04070

HL-LHC (higher statistics):

- Possibility to use rare decays (J/Ψ)
- Restrict phase space regions
- Better control of systematics/modelling
- Expected accuracy: 200-300 MeV



- Need to develop further present theory calculations/predictions
- New observables or/and use of different mass definitions. To be explored

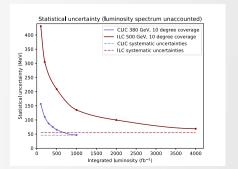
Collider e+e- (at top threshold):

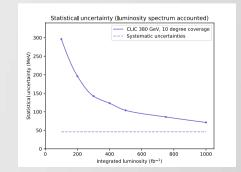
- Well-defined mass scheme
- Access to top-width and Yukawa coupling
- Expected accuracy: m_t^{\sim} 40-75 MeV; Γ_t^{\sim} 100 MeV; y_t^{\sim} 15%

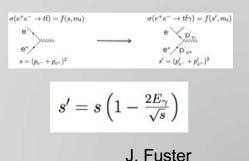
44

Collider e+e- (at continuum above top threshold):

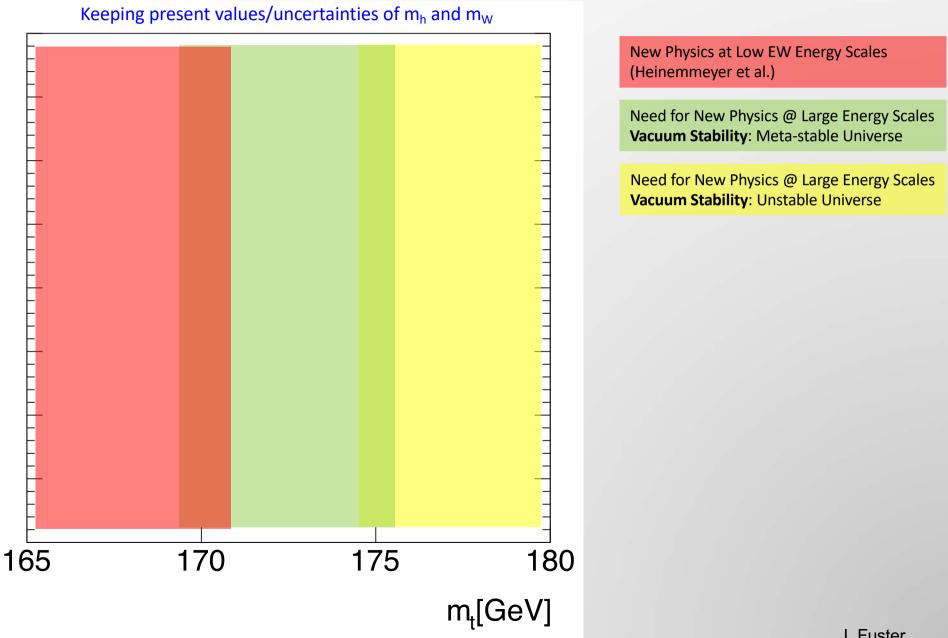
- · Well-defined mass scheme
- After 1-2 years data taking better accuracy than LHC/HL-LHC complete programme
- Expected accuracy: mt~ 100-150 MeV

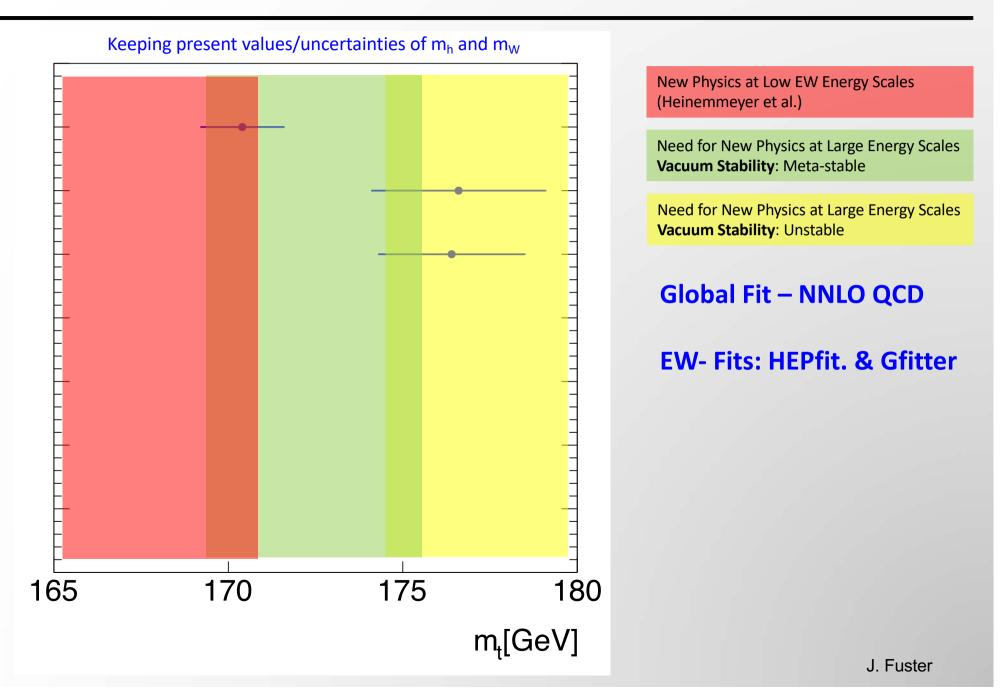


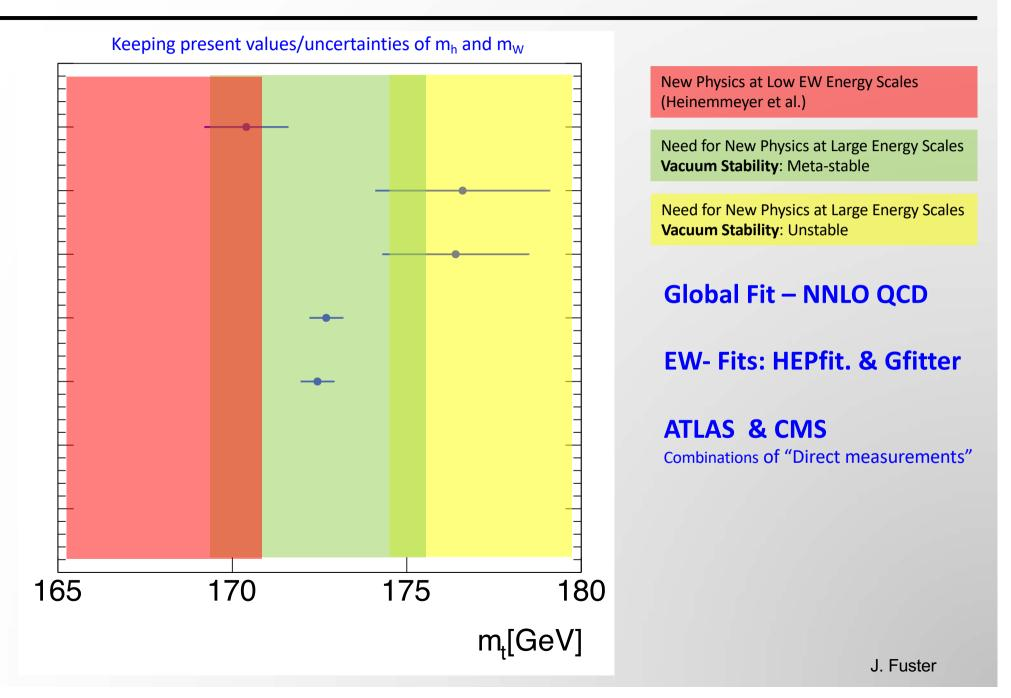


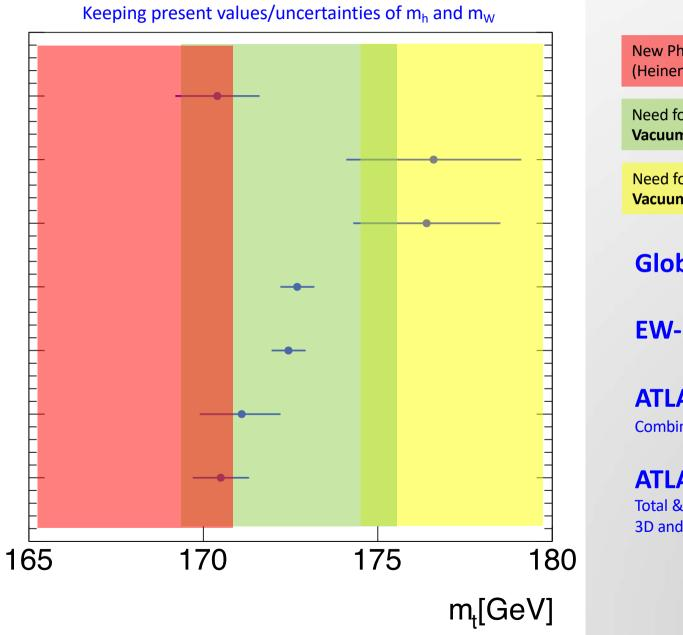


H. Abramowicz et al., CLICdp Collab., arXiv:1807.02441









New Physics at Low EW Energy Scales (Heinemmeyer et al.)

Need for New Physics at Large Energy Scales **Vacuum Stability**: Meta-stable

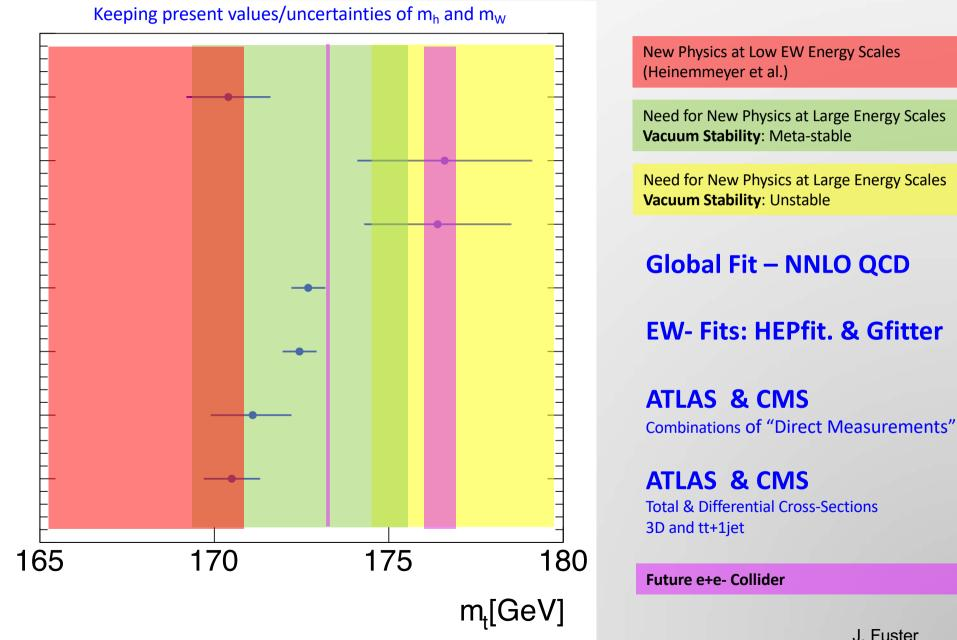
Need for New Physics at Large Energy Scales Vacuum Stability: Unstable

Global Fit – NNLO QCD

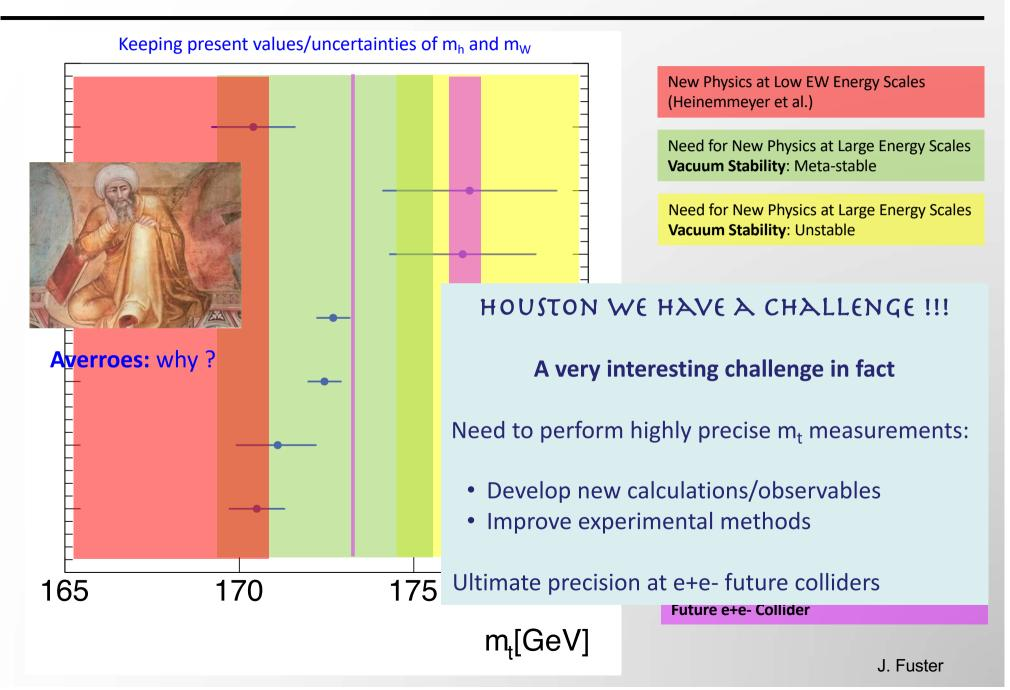
EW- Fits: HEPfit. & Gfitter

ATLAS & CMS Combinations of "Direct Measurements"

ATLAS & CMS Total & Differential Cross-Sections 3D and tt+1jet



J. Fuster



The top quark is *beautiful and charming and still very strange*



Long and successful scientific programme, many studies, resources, and investigations during years of research in theory and experiment (PETRA, PEP, Babar, Belle, HERA, SLD, LEP, Tevatron, LHC, etc..) have led to build up the Standard Model

Reinhold Messner






Culminated with the discovery of H(125)

But.. this is just one more "step" which allows us to have a "better view" of what is coming next.

- One question answered, H(125)
- Still some old questions remain
- New questions open

J. Fuster

In much nicer words and better English



"It is the great beauty of our science that advancement in it, whether in a degree great or small, instead of exhausting the subject of research, opens the doors to further and more abundant knowledge, overflowing with beauty and utility", (M. Faraday)