

Elettra Sincrotrone Trieste



24th virtual European Synchrotron Light Source RF (ESLS-RF) Workshop at KIT

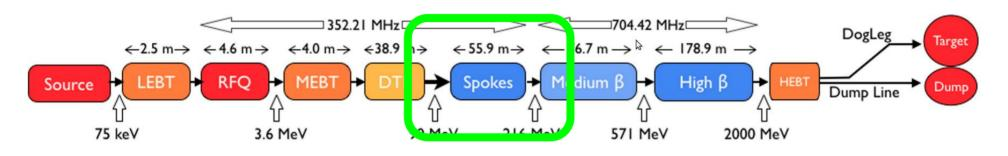
ESS ERIC Radio Frequency Power Stations early test results

Alessandro Cuttin on behalf of Elettra RF group





ESS Radio Frequency Systems



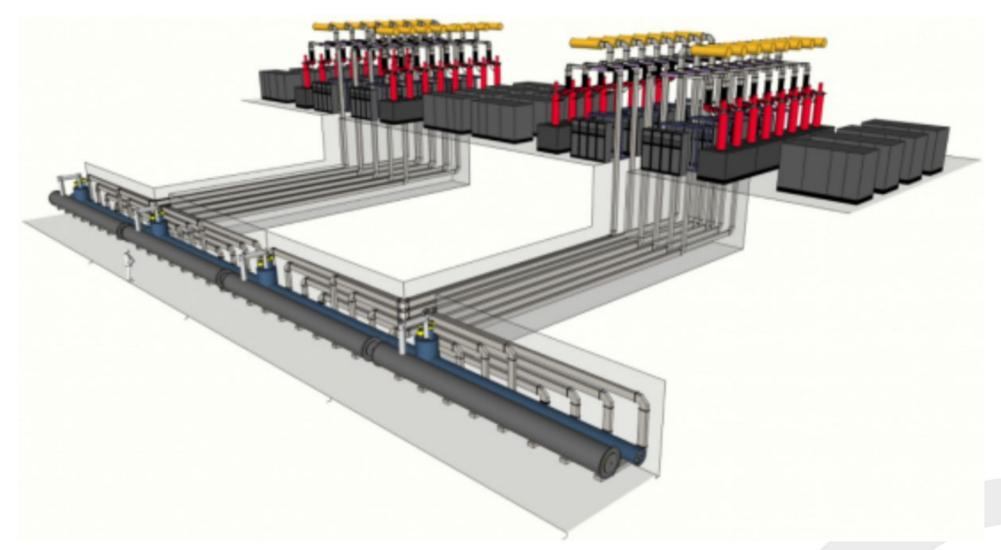
- Radio Frequency Power Stations (RFPSs) requirements ranges between 260 kW and 350 kW
- ✓ 1 spoke cavity \leftrightarrow 1 RPFS
- each RFPS can be individually controlled in terms of power level, amplitude and phase setting.
- RFPS design benefits from the experience at FREIA and merges the best of the two existing prototypes.

ESS beam power profile 1,200 1,000 power (kW) 800 600 Cavity 400 200 50 100 250 300 0 150 200 350 Position (m)





ESS Radio Frequency Systems

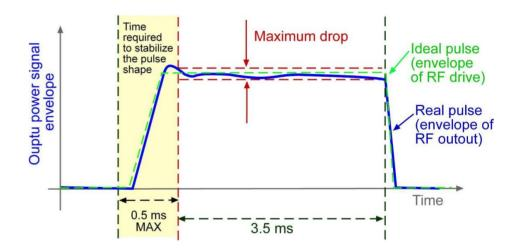






Spoke RFPS - requirements

- RF output power: 400 kW
 - accounts for distribution losses and system margin
- Pulse duration: 3.5 ms
- ✓ Pulse repetition rate: 14 Hz
- ✔ Frequency: 352.21 MHz
- ✓ System bandwidth: 2 MHz
- ✓ Total gain: > 76 dB
- Cooling: forced air and water

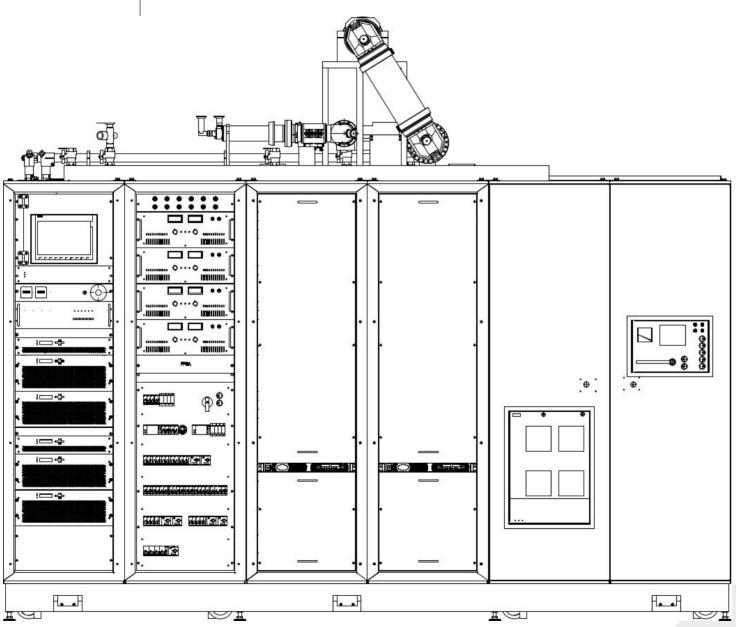


Stability - Reproducibility - Reliability - Efficiency





Spoke RFPS







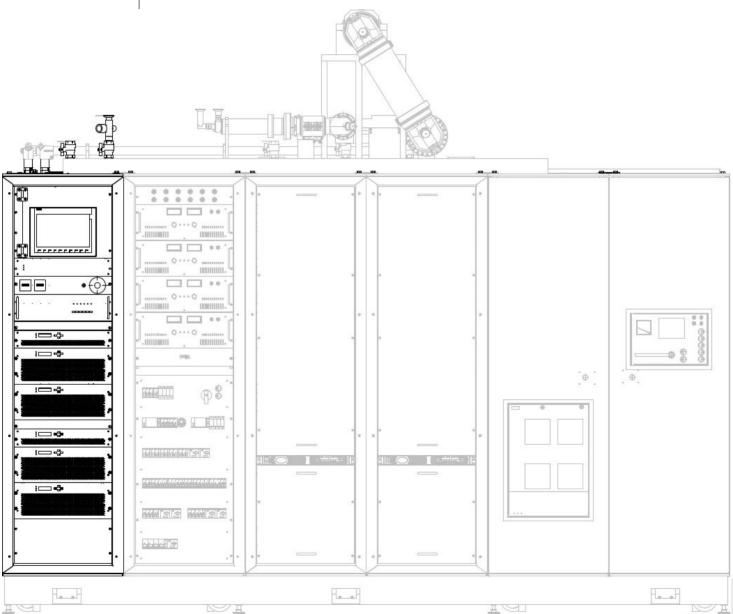
Spoke RFPS







RF amplification chain





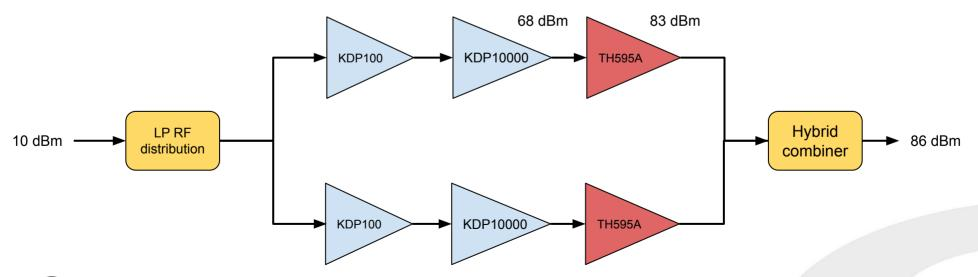


RF amplification chain

Two-stage hybrid amplification chain

- Solid state driver
 - less complex wrt tube driver for same gain
 - more reliable
 - modular and compact

- Combination of 2 TH595A tetrodes
 - efficiency
 - gain
 - cost







RF low power distribution

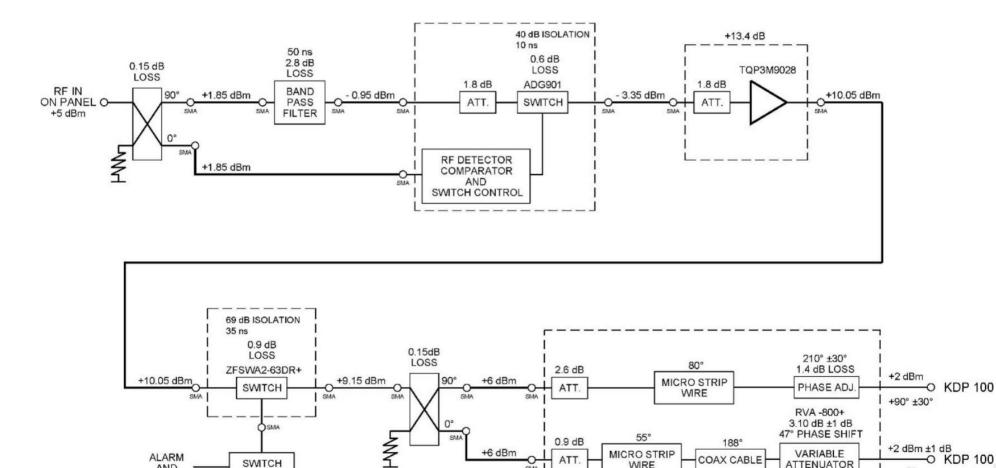
Conceived to obtain:

- ✓ protection of tetrodes
- ✓ safe and reliable operations
- easy tuning of amplification branches





RF low power distribution





ALARM

AND

INTERLOCK

SWITCH

CONTROL

24th virtual European Synchrotron Light Source RF (ESLS-RF) Workshop at KIT - Alessandro Cuttin - 05/11/2020

ATT.

SMA

WIRE

COAX CABLE

ATTENUATOR

-O KDP 100

0°



RF solid state drivers

KDP100

- class A / AB
- ✓ pulsed bias current
- ✓ air cooled

KDP10000

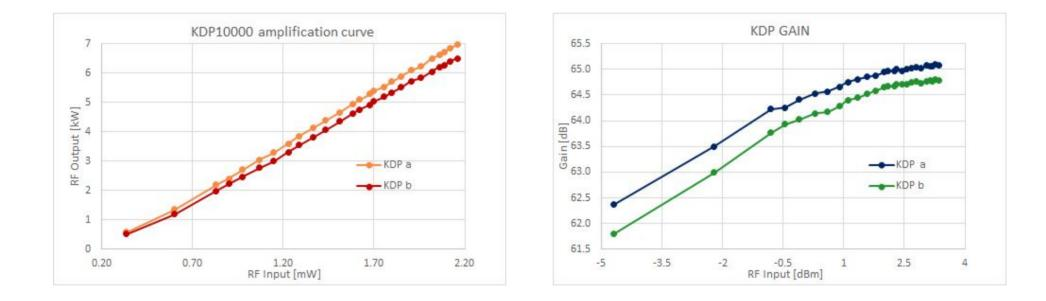
- class AB to ensure {intra/pulse-to}-pulse stability
- pulsed bias current
- liquid cooled (medium temperature circuit)
- ✔ Adjustable gain ±1 dB
- Redundant







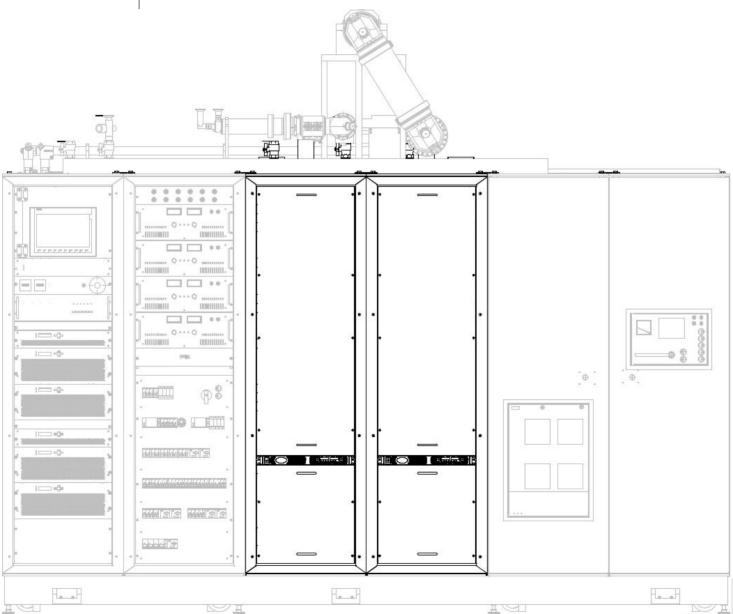
RF solid state drivers - FAT test results







Tetrodes and cavities







Tetrodes and cavities

Tetrode TH595A

✓ improved version of TH595

- better power dissipation
- improved grid design
- anode is water cooled
 - 40 kW anode dissipation
 - more compact system
 - connected to high temperature water cooling
- ✓ up to 210 kW in pulsed mode

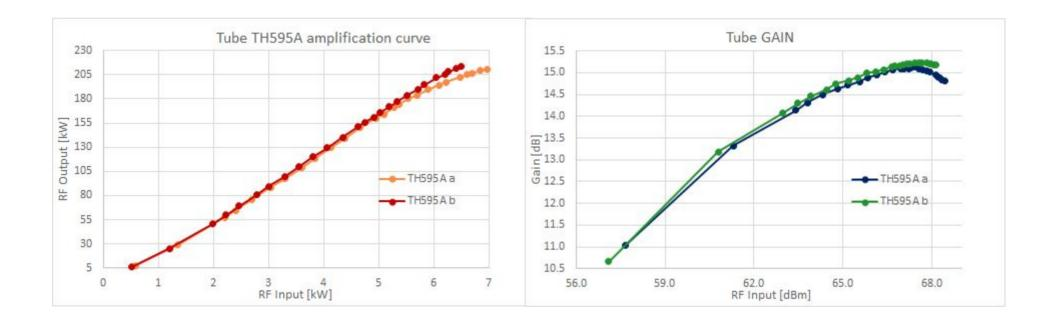






FAT tests - main results - RF gain

TH595A

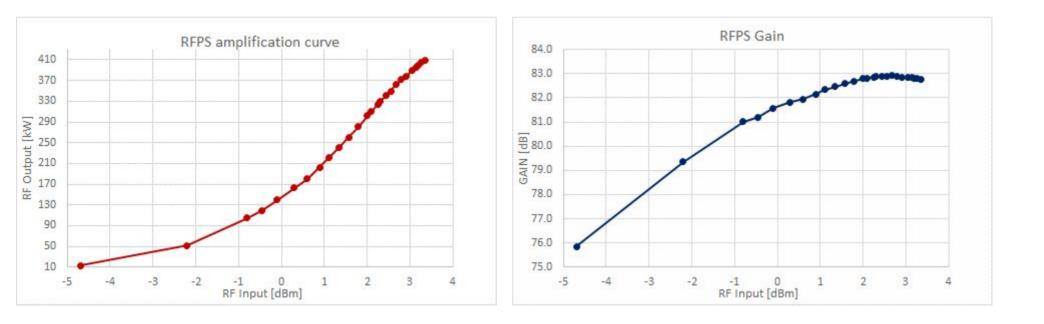






FAT tests - main results - RF gain

RFPS (input - output)







FAT tests - main results - RF quality

Pulse to pulse stability

- ✓ amplitude: better than 0.05%
- ✓ phase: better than 0.5%

Single pulse quality

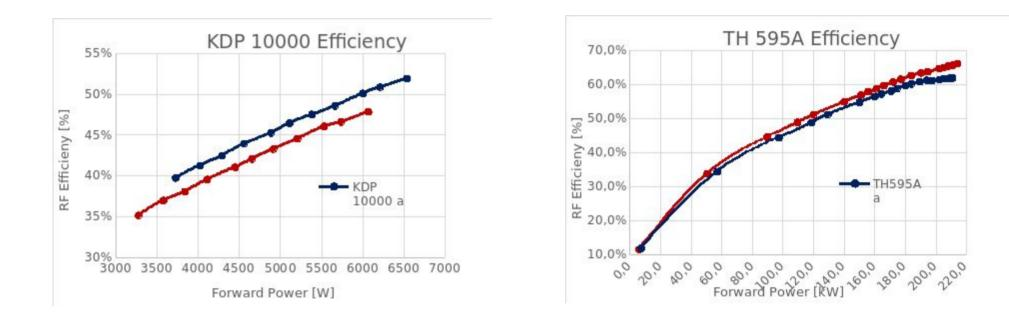
- ✓ analysis in progress
- specific signal processing software

	g 0.05 dB / Ref 63."			FildSe 0.5 / Re	I-ri.o Carro		1	
<mark>521</mark> 68.8						~		
S.S. and a participant	nin dagi ja ja ja mananan		THE PAPER NAM	and a straight a straight	and the state of the state of the state of the	enites insertity at the	- and the state of	and and a start of the second st
i9.8								
/0.3	Trac Stat	60 1222 60			_			
/0.8	Max PMPk	63.7532 dB 0.8310 dB				-		
'1.3				8	-	3		
1.8	States and s	THE CONTRACTOR OF THE PARTY OF	and a superior of the second	and the second	le obrehultzerine u	Reliance in the	and a stand and	- mansport
/2.3	•Trac Stat	Trc11 S21		2	_			
72.8	Max: Pk-Pk	-71 5584 ° 0 3261 °						





FAT tests - main results - efficiency

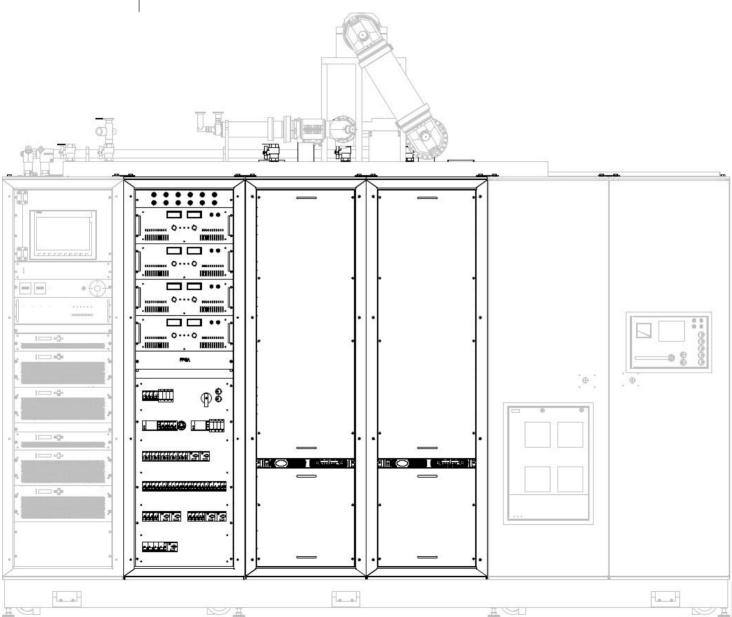


measured wall-plug to RF energy efficiency at 400 kW η = 46%





Tetrode power systems





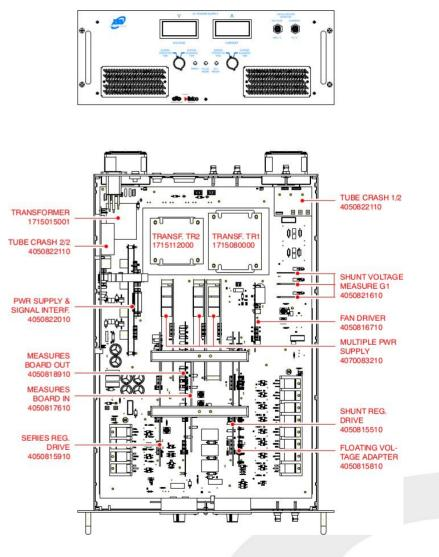


Grid and filament power supplies

Control (G1 -250/-400 V) and screen (G2 900 V) grids power supplies are custom made by European Science Solutions s.r.l.

- ✓ G2 intended to be switching, linear instead
- To maximize efficiency, G1 features blanking outside pulse (up to 90%)

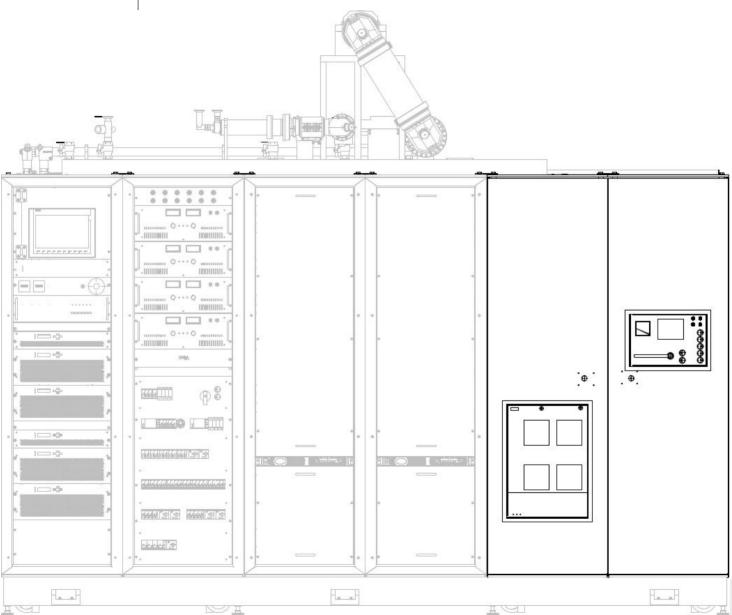
Filament power supply is COTS.







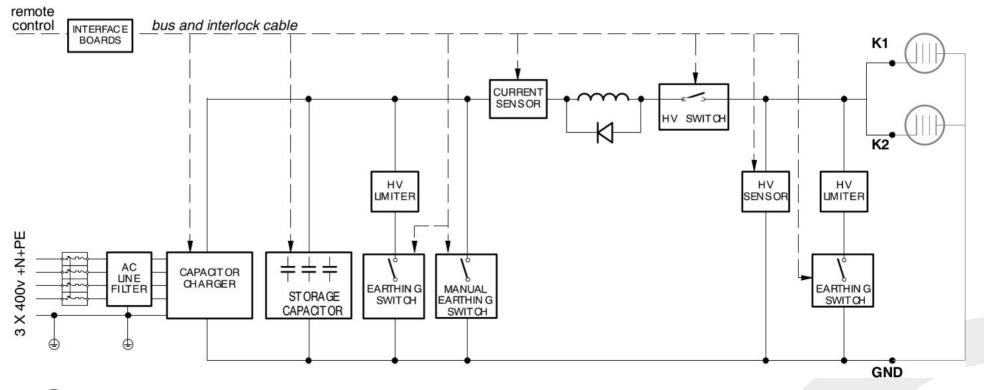
Anode supply (modulator)







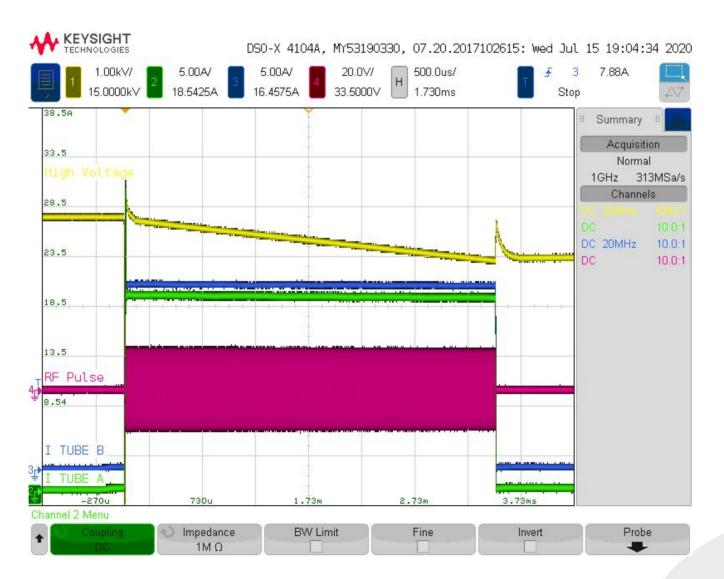
Anode supply (modulator)







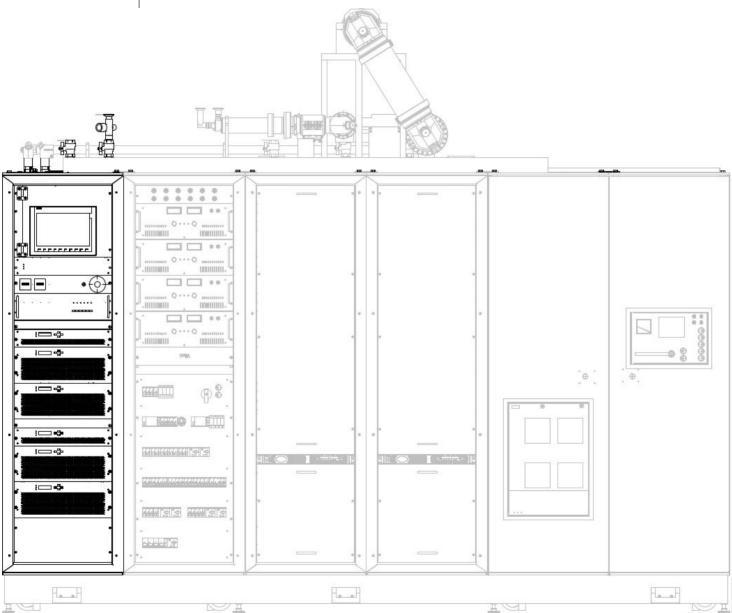
Anode supply (modulator)





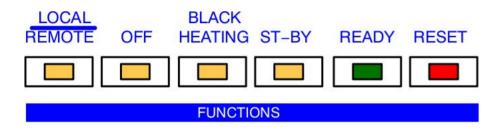


Supervisory Control System









- simple control interface: only 3 operational conditions
- User-friendly Human Machine Interface

Coreen #4	© 200 230 300 336 466 5 20 25 30 35 466 5 20 25 30 35 46			DEPERATIONS COUNTDOWN OS PRESENT
AMP-A TUBE FWD: TUBE REFL: DRIVER FWD: DRIVER REFL: FILAMENT VOLTAGE: FILAMENT CURRENT: G1 VOLTAGE: G1 CURRENT: ANODIC VOLTAGE: ANODIC CURRENT: G2 VOLTAGE: G3 CHIDDENT. FULL VIEW	0,0 kW 0,0 kW 0 W 0 W 0 W 8,29 V 183 A -301 V 0 mA 0,0 kV 0,0 kV 0,0 A 0 V 0	AMP-B TUBE FWD: TUBE REFL: DRIVER FWD: DRIVER REFL: FILAMENT VOLTAGE: FILAMENT CURRENT: G1 VOLTAGE: G1 CURRENT: ANODIC VOLTAGE: G2 CURRENT: G2 VOLTAGE: G2 CURRENT: FULL VIEW	0,0 kW 0,0 kW 0 W 0 W 8,29 V 182 A -297 V 0 mA 0,0 kV 0,00 A 0 V 0 mA	MAIN VIEW MAIN SET EVENTS GENERAL

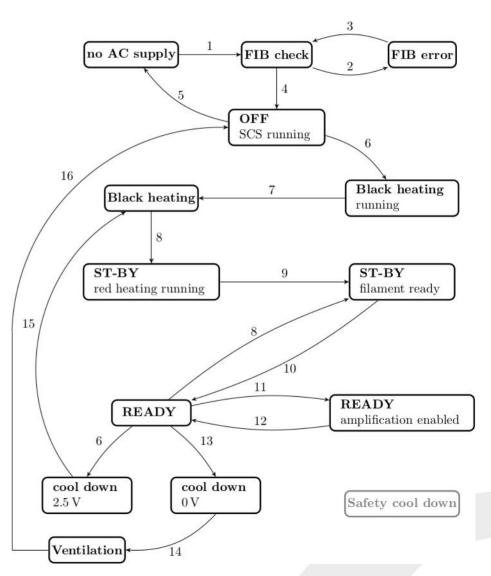
The SCS handles also the following situations:

pulsed operation is ensured even if input is CW
 pulse repetition rate between 0.5 Hz and 14 Hz is accepted





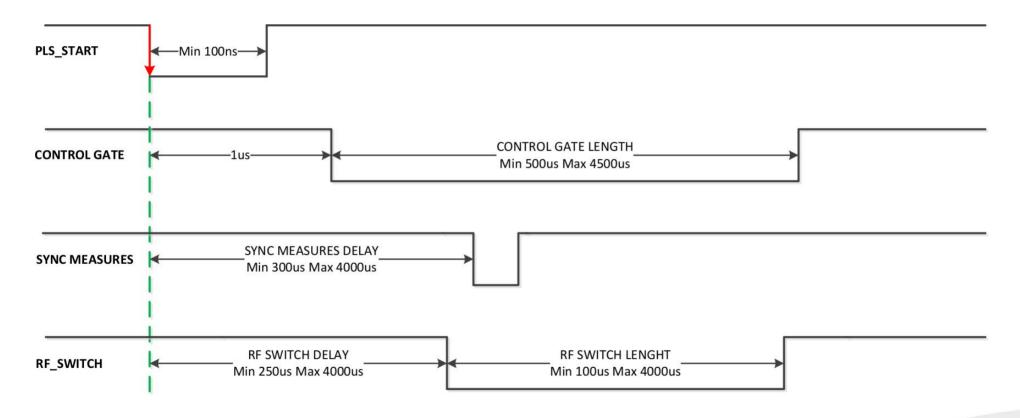
- all tetrode procedures (power up, power down, emergency shut down) implemented in a twin scenario
- features black heating to avoid unnecessary thermal cycling of tetrodes







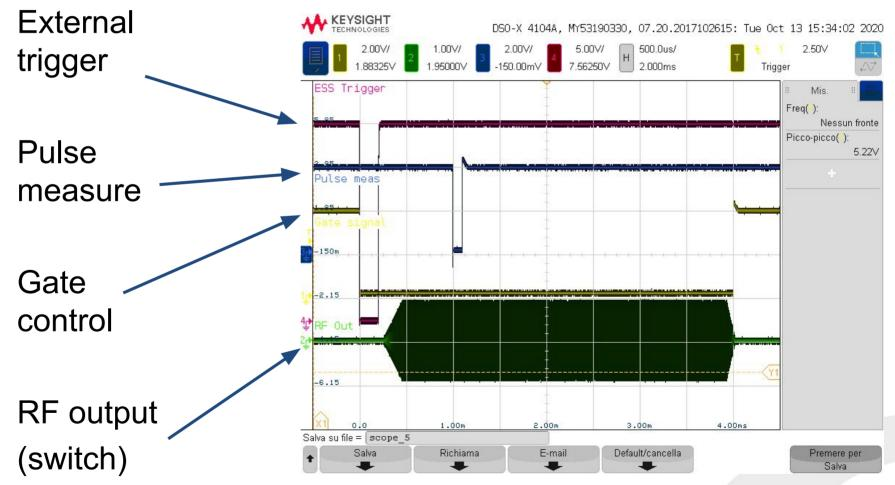
Control of pulsed operations - concept







Control of pulsed operations - implementation







Supervisory Control System - interlock

Personal Safety

- Slow signals
 - Reaction time ≈ ms
 - Triggered by human action (emergency button)

Equipment Safety

- ✓ Fast signals
 - Reaction time ≈ µs
 (≪ pulse duration)
 - Triggered by amplifier or anode supply failures
 - Compliant with safety
 requirements of TH595A
- ✓ Slow signals
 - Reaction time ≈ ms
 - Failure of ancillary systems or power supplies





Supervisory Control System - interlock

Personal Safety

- PLC based
- ✔ Objective:
 - RFPS shut down

Equipment Safety

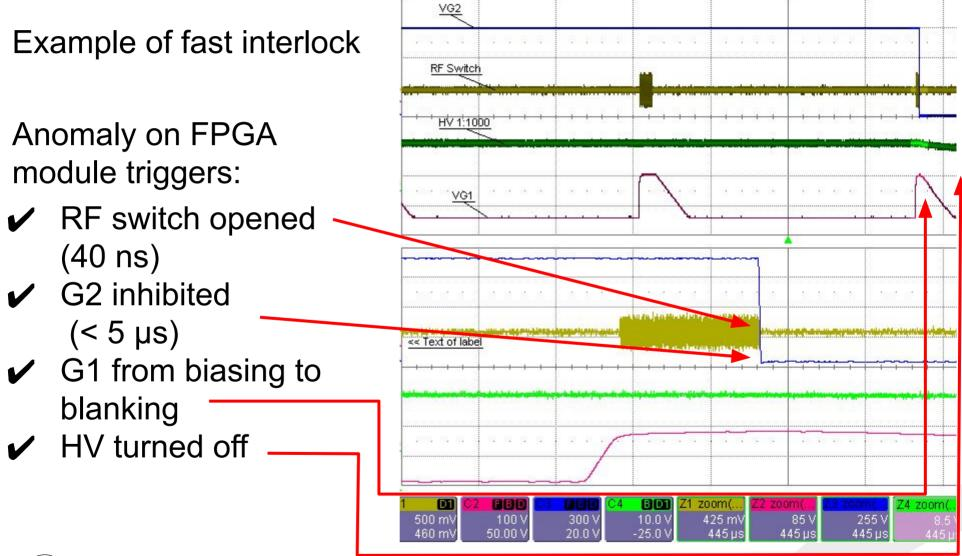
- FPGA based modules
- ✓ Objective:
 - remove RF driving signal
 - bring the RFPS in a safe status







Supervisory Control System - interlock







RFPSs are supplied to ESS ERIC in the framework of an In-kind contribution

- Procurement contract of 26 RFPS awarded to European Science Solutions s.r.l.
- Procurement contract of 52 tetrode-cavity sets awarded to Thales Electron Devices Sas

Management efforts aimed to:

- keep the procurement of RFPS and T-C sets in sync to avoid delivery delays
- streamline paperwork and administrative duties between entities not bounded by commercial agreements in the context of italian public procurement law





Status of RFPS project

✔ RFPS01

- completed Factory Acceptance Testing in July 2020
- delivered to ESS ERIC in early August 2020
- completed Site Acceptance Testing in October 2020
- ✔ RFPS02-26
 - manufacturing in progress
 - delivery in small batches
 - production reviews on a regular basis
- Tetrode-Cavities sets
 - Set 01 completed Factory Acceptance Testing in mid 2019
 - manufacturing of sets 02-52 ahead of RFPS manufacturing schedule







www.elettra.eu



Image credits

- European Spallation Source ERIC
- European Science Solutions s.r.l.

