The performance of the Virgo gravitational-wave detector during the O3 run (04/2019-03/2020) and the impact of the external environment

Nicolas Arnaud (nicolas.arnaud@ijclab.in2p3.fr)

IJCLab – Laboratoire de Physique des 2 Infinis Irène Joliot-Curie (Université Paris-Saclay & CNRS/IN2P3)

EGO – European Gravitational Observatory (Consortium, CNRS, INFN & NIKHEF)

On behalf of the Virgo Collaboration VIR-0491A-21

EPS-HEP – Virtual conference, July 26, 2021







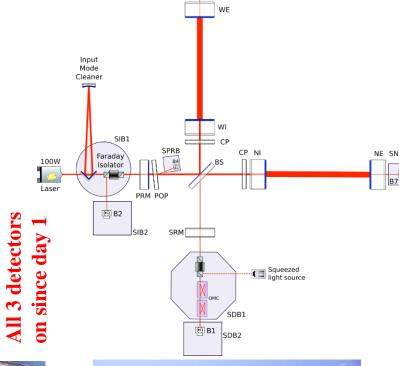


Outline

- LIGO-Virgo Observing Run 3: O3
 - 3-detector network
 - Main results
- Performances of the Virgo detector during the O3 run
 - Sensitivity
 - Duty cycle
 - Noise transients
- Impact of external environment
 - Seismic noises
 - Earthquakes
 - Bad weather
- The next Observing Run: O4

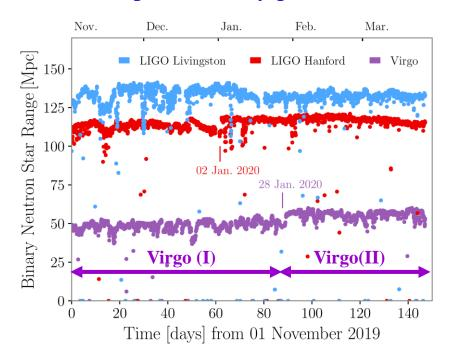
- Ground-based gravitational-wave (GW) interferometric detectors
 - 2nd generation ("Advanced"): designed, built and operated in the past decade
- O3: 3rd Observing Run
 - $01: 09/2015 \rightarrow 01/2016$
 - ◆ LIGO-only, GW150914
 - $02: 11/2016 \rightarrow 08/2017$
 - ◆ Virgo joined LIGO on August 1st, 2017
 - GW170814 & GW170817
- O3: 2 data-taking periods
 - O3a: $2019/04/01 \rightarrow 2019/10/01$
 - O3b: $2019/11/01 \rightarrow 2020/03/27$
 - Premature ending due to covid-19
 - 1-month commissioning break (10/2019)

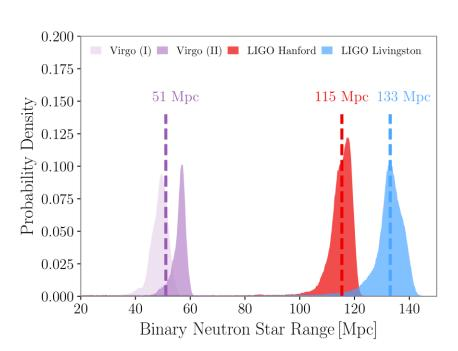






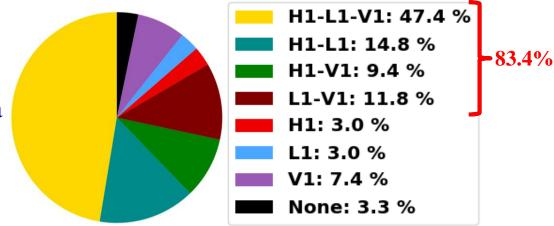
- Sensitivity
 - Figure of merit: the binary neutron star ("BNS") range
 - ◆ Average "detection" distance (in Mpc) for a BNS merger Detection ↔ signal-to-noise ratio (SNR) = 8 by convention
- → Hourly median average
 - Example of O3b
 - O3a plots already published

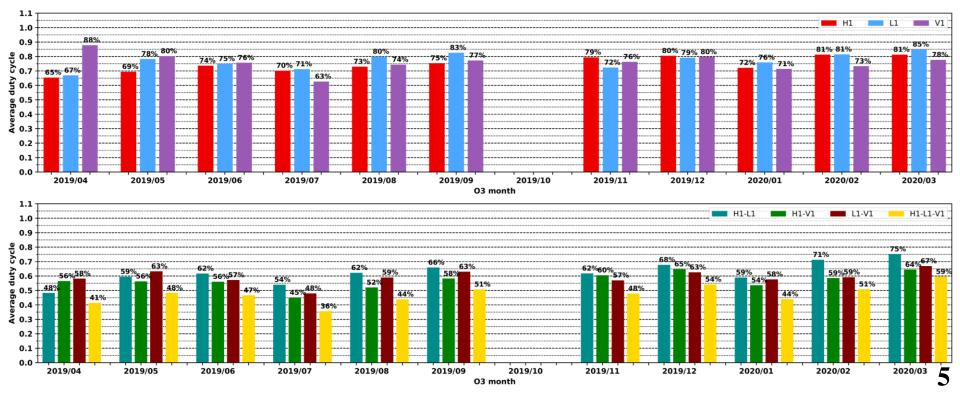




- Duty cycle
 - Fraction of the time spent taking good quality physics data
 - ◆ For each particular network configuration

Monthly duty cycles during O3

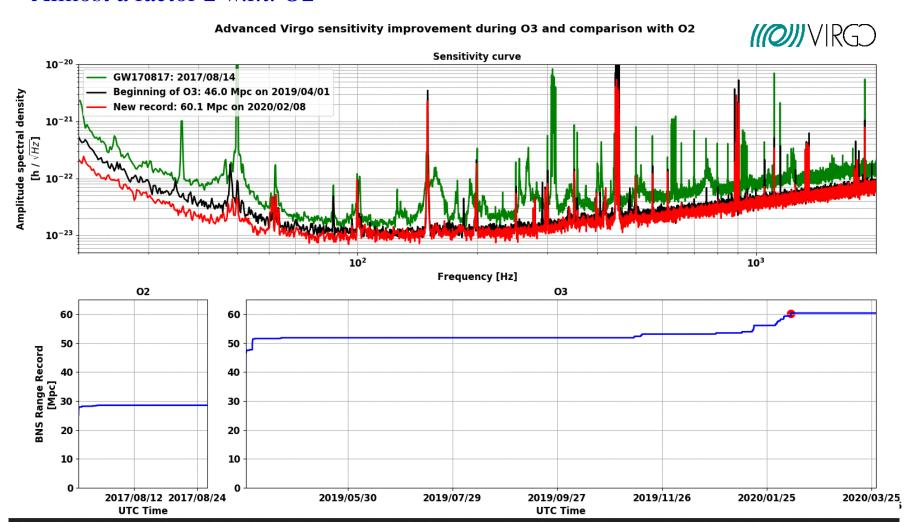




- 56 public alerts during O3: no counterpart detection
- GW Transient Catalog ("GWTC")
 - Issue 2 including O3a released
 - ◆ GWOSC website: O3a GW strain data now public
 - Issue 3 O3b in preparation
 - → Compact binary system populations and merger rates
 - → Stringent general relativity tests in strong regime
- O3 highlights
 - Asymmetric binary black hole (BH) systems
 - GW1901412 & GW190814
 - Compact object in between the heaviest NS / lightest BH known
 - ◆ GW190814
 - Heaviest black holes merger remnant up to 150 solar masses
 - GW190521
 - Another BNS merger
 - ◆ GW190425
 - Most recent announcements: first ever NS-BH mergers discovered
 - GW200105 & GW200115

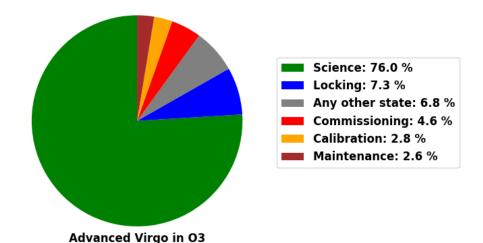
The O3 run for the Virgo detector

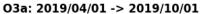
- Sensitivity improvement
 - Almost a factor 2 w.r.t. O2

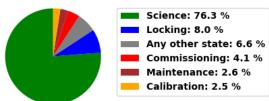


The O3 run for the Virgo detector

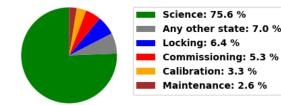
• Duty cycle







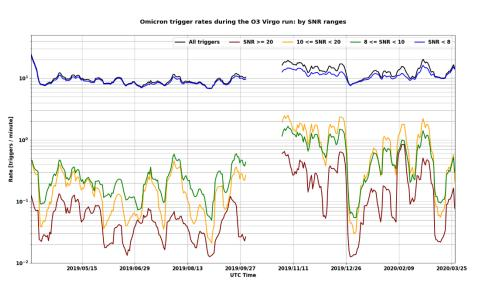
O3b: 2019/11/01 -> 2020/03/27



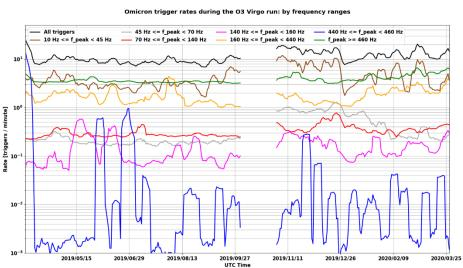
- Science data taking: 76%
 - Consistent with O2 (80% but only during 25 days)
- Remaining time divided almost equally among 3 categories
 - Working point (re)acquisition
 - Maintenance + calibration + commissioning
 - Problems preventing the normal running of Virgo

The O3 run for the Virgo detector

- Noise transients "glitches" can impact data taking
 - Sensitivity "drops"
 - Running stability
 - Trigger rates of data analysis searches
- → Rough classification: SNR (see left plot below) and frequency (right plot below)
 - Various projects to classify glitches better including citizen science ones
- O3 variations
 - x-axis: O3 time period

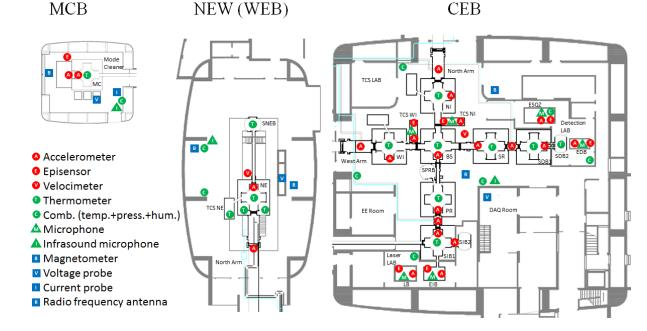


y-axis: rate / minute, in logarithmic scale

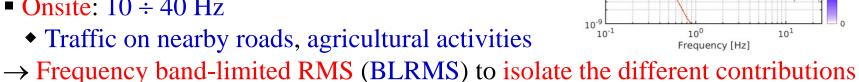


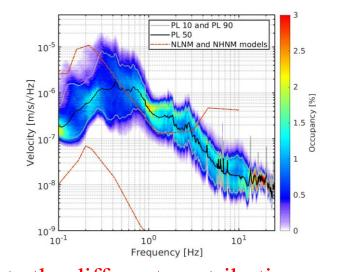
Environmental monitoring and seismic noise

- Virgo environmental sensor array
 - MCB: Mode-Cleaner Building
 - N(W)EB: North (West) **End Building**
 - CEB: CEntral Building



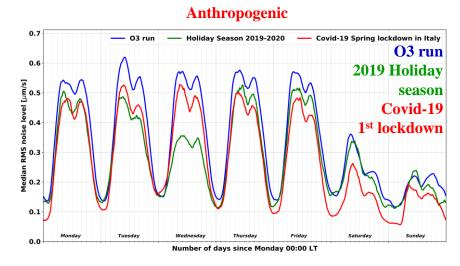
- Seismic noise
 - Microseism: 0.1 ÷ 1 Hz
 - Dominant
 - Interaction between sea waves and ground
 - ◆ Peak around 350 mHz
 - Anthropogenic: 1 ÷ 5-10 Hz
 - Heavy vehicles on elevated roads
 - Onsite: 10 ÷ 40 Hz

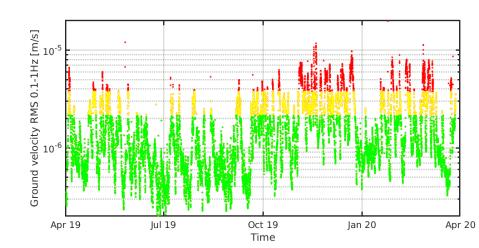


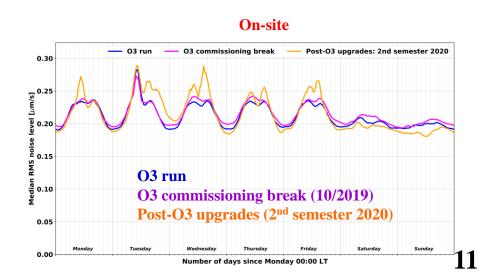


Seismic noise variability

- Microseism: seasonal variations
 - Larger in Fall/Winter
 - Color code
 - Green: < 75th percentile
 - ◆ Yellow: 75th − 90th percentile
 - ◆ Red: > 90th percentile
- Anthropogenic + on-site
 - Impact of "global conditions"
 - ◆ Day/night + weekday variations
 - ◆ Holidays, pandemic...



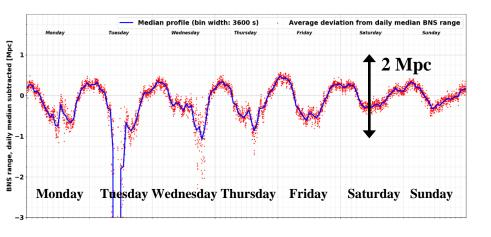




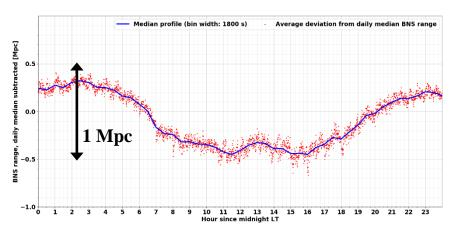
Sensitivity modulation

- Figure-of-merit: the BNS range
 - Subject to variations from multiple origins not just the environment
 - ◆ Control accuracy, detector global status, minor problems, etc.
 - → Raw" BNS range value not suitable for such study
 - Instead: use BNS range variations around its daily median level
- O3-averaged variations

 Over a week baseline



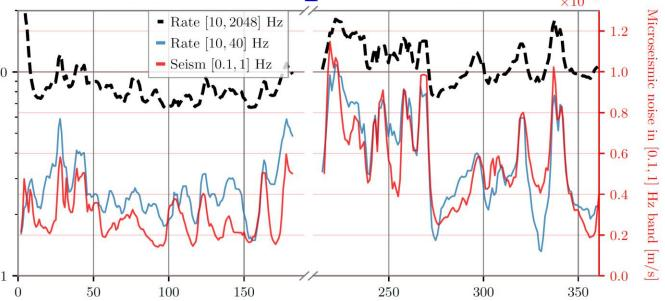
Over a 24-hour baseline



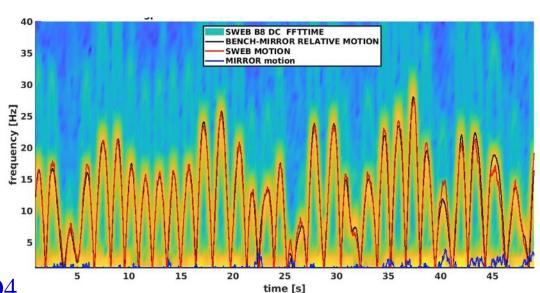
- → Modulation similar to anthropogenic noise
 - Limited amplitude: a few percents at most

Microseism impact

- Noise transient rate per minute
 - Black: rate in the 10 ÷ 2048 Hz band
 - Blue: rate in the 10 ÷ 40 Hz band
 - Red: microseism BLRMS
- → Impacts data quality and GW search trigger rate
- Main path identified
 - High microseism
 - Larger relative motion of a detector component
 - Scattered light
 - → Typical "arches" in spectrograms



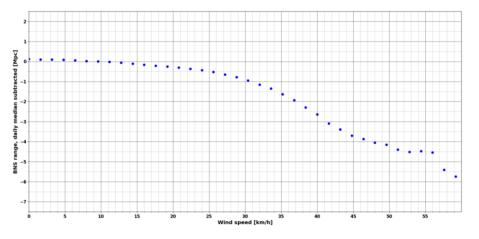
Time [days] from the beginning of O3 - 15:00 UTC of April 1, 2019



→ Improvements foreseen for O4

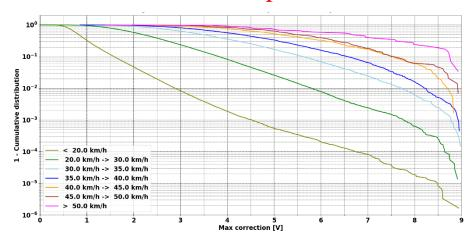
Wind impact

- Bad weather \Leftrightarrow high microseism activity (rough sea) and wind
 - → Disentangling the two contributions
- Some wind impact on the BNS range above ~25 km/h



- → Up to 10% variation: significant but limited
 - Detector robustness

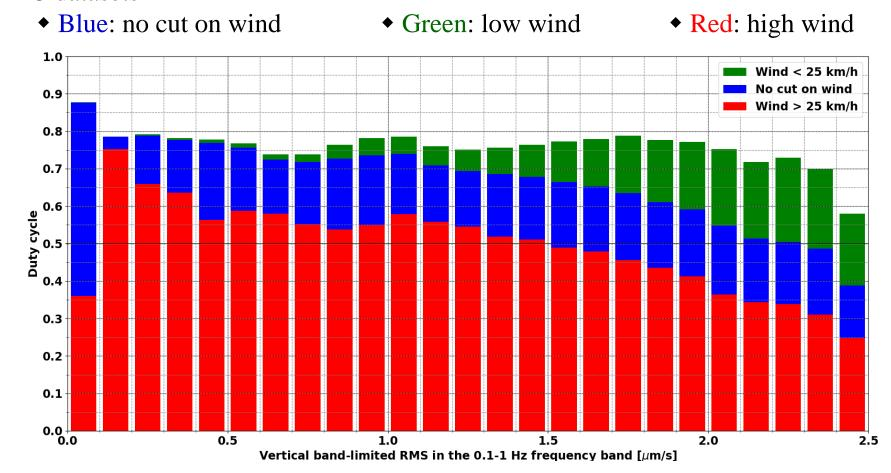
• Larger corrections to keep the detector control as the wind speed increases



- → Limited actuation range
 - Saturation: immediate control loss

Wind impact

- Duty cycle
 - x-axis: microseism BLRMS
 - 3 datasets



Earthquakes

- High-enough seismic waves ⇒ feedback system saturation
 - ⇒ Working point not controlled anymore ("lock loss")
 - ⇒ Duty cycle decreases
 - "Locking time" + eventually the time to damp excited suspensions
- Seismon: an earthquake early warning system
 - Developed by LIGO; running at EGO since O2
 - Input: earthquake alerts from a low-latency US Geological Survey (USGS) stream
 - Output: seismic wave arrival times and amplitude estimation at detector location
 - → Interfaced with Virgo data acquisition and control system
- Earthquake mitigation
 - Requires warning to arrive in the control room prior to the seismic waves
 - Up to tens of minutes of margin for the most distant earthquakes on Earth
 - Manual switch to a more resilient control configuration w/o losing the lock
 - (Slightly) more noisy
 - Only validated for Science data taking close to the end of O3b
 - ◆ Actuation range doubled ⇒ saturation (and control loss) less likely
 - Back to nominal control when seismic waves fade away
 - Overall duty cycle gain if the detector has survived the earthquake

Control losses due to earthquakes

- 601 lock losses from Science mode during the whole O3 run
 - Less than 2 / day in average
 - Locking phase median duration: 25 minutes
 - Median number of attempts: 2
- \rightarrow 30 (5%) found to be due to earthquakes
 - About 1 / 10-11 days in average
 - 24 more lock losses due to earthquakes found while not taking Science mode data
 - → Included in the following analysis to increase dataset studied
- 2 main categories
 - Distant and strong earthquakes
 - Warning available ahead of the seismic waves but the control could not hold
 - Weak but very close earthquakes
 - Not reported at the output of Seismon
 - → Found using the Istituto Nazionale di Geofisica e Vulcanologia (INGV) public earthquake database
 - ◆ Too close anyway to trigger "early" warnings
 - → But important to find the right cause for these lock losses
 - ◆ Time-coincident USGS early warnings missing or not making sense

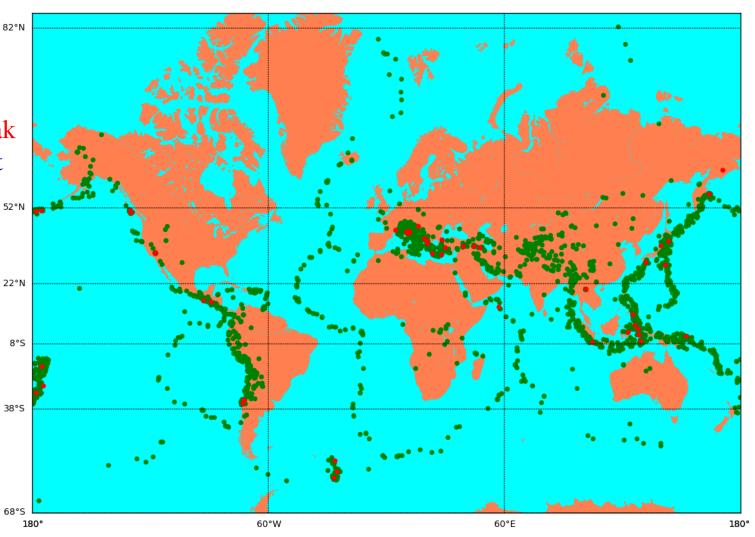
Earthquakes location

• Whole O3

• Excluding earthquakes clearly too weak

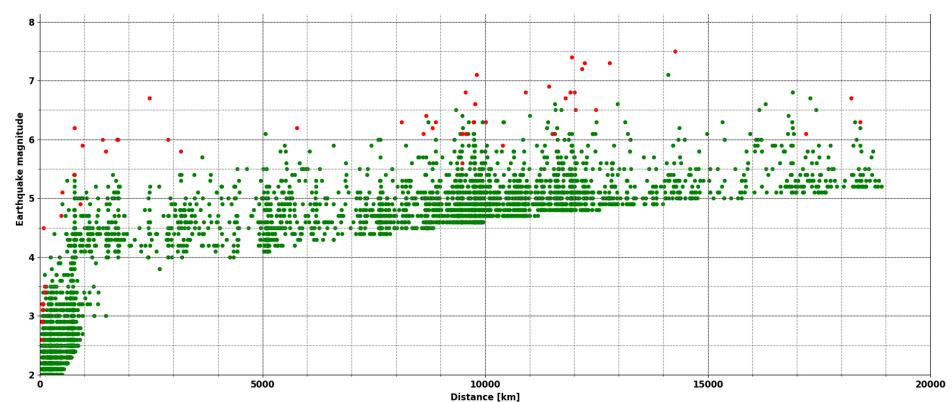
 Empirical cut based on magnitude and distance

• Red dots: lock losses



Earthquakes strength

- Classification based on earthquake magnitude and epicenter distance
 - Green dots: earthquakes that did not led to a control loss
 - Red dots: earthquakes that led to a control loss




- → Magnitude and distance are key parameters
 - Others may play a role as well (epicenter depth, azimuth)
 - So probably does the actual state of the detector when seismic waves arrive

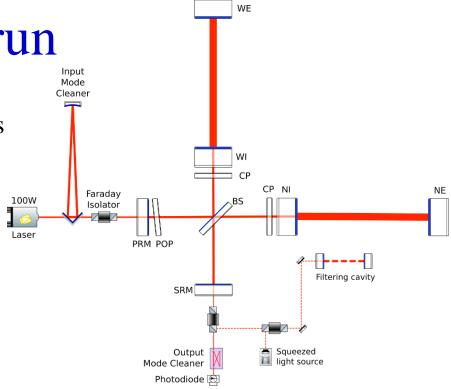
On the way to the O4 run

• Alternating data taking and upgrade periods

KAGRA detector joining LIGO-Virgo

- O4 run
 - Start: second semester 2022
 - Covid-19 pandemic permitting
- Virgo upgrade: "Advanced Virgo Plus"
 - Phase I: before the O4 run
 - New signal recycling mirror
 - Quantum noise reduction
 - Various hardware and technical improvements
 - Phase II: in between O4 and O5
 - ◆ Focusing on mirrors: larger / heavier + improved coating





Outlook

- O3: first long run for Advanced Virgo
 - Improved sensitivity
 - High duty cycle
 - Online since day 1 and for the whole duration of the run
- → Invaluable dataset to study in details the behavior of the detector
 - Robust overall against the external environment
 - Hard to identify large potential improvements
 - Complex global detector working point
- Experience gained for the preparation of O4
 - Better definition of priorities and key studies to focus on
 - Ideas for an improved monitoring
 - ◆ More automated, lower latency
- "Advanced Virgo Plus" phase I detector fully controlled for the first time 10 days ago
 - Major milestone / starting point for next steps
 - Additional upgrades
 - Control improvements: accuracy and stability
 - "Noise hunting" phase